Single-phase A.C. tachogenerator

- **OF44**
 - GE14-
 - Tac

- Cost-effective tachogenerator
- · Straightforward application
- · Suitable for severe conditions of duty
- · NORIS tachogenerators are maintenance-free
- Compact design
- · A.C. voltage output
- Meets (€ requirements
- Noise-immune signal transmission
- · No radio interference
- · Direct or indirect drive possible
- · Protection class: casing IP65, Drive end: IP54
- · Choice of electrical terminations
- · Choice of mechanical connections for speed sensing
- · Flanges and brackets available for mounting
- · Suitable evaluation devices available







Tachogenerators of series GE..

NORIS A.C. tachogenerators are maintenance-free speed-measuring devices using permanent-magnet excitation. They are designed to provide an A.C. voltage signal that is proportional to a speed of their drive shaft. It is possible to use either voltage or frequency as the measured variable. Tachogenerators are used where a direct supply

is desired for indicating instruments, monitoring or processing devices. Drive is either direct from the take-off shaft by means of couplings or indirectly via belt-and-pulley or friction wheel arrangements. Tachogenerators are working without operating voltage.

General notes on Type GE14-..

Method of operating of GE14-.. tachogenerator

The drive shaft rotates a permanent magnet in a stationary conductor and induces a voltage in the latter whose amount and frequency are proportional to the speed of the drive shaft. The GE14-.. is of 12 the pole type having 6 pairs of poles so that the frequency of the alternating voltage is 1/10 of the input speed.

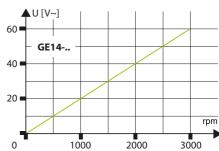
Details of the GE14-.. tachogenerator

- There are four standard variants available of this series:
 - \bullet GE14-09 with connection 8 to DIN 5377 and quick-connect terminal
 - \bullet GE14-091 with connection 8 to DIN 5377 and connecting cable
 - GE14-10 with connection 2 to DIN 5377 and quick-connect terminal
 - \bullet GE14-12 with skewing shaft with lug and quick-connect terminal
- Output is a sinusoidal A.C. voltage
- Long life through sturdy suspension of drive shaft (GE-14-10)
- Direct drive possible via flexible couplings (GE14-10)
- Indirect drive possible via V-belt pulleys or friction wheels (GE14-10
- Wheels or pulleys can be mounted directly on the shaft (GE14-10)

Voltage

characteristic

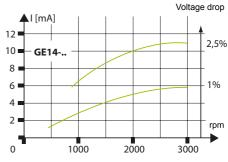
The voltage characteristic shows the output voltage plotted against speed at a load of 1 mA:



Load

Characteristic

The load characteristic shows the drop in output voltage in % at varying loads and at different speeds:



Technical Data

Series GE14		
Maximum speed	3,000 rpm	
Upper speed range	150 - 3,000 rpm	
Calibration	1,000 rpm = 20 V/AC	
Error class	1% DIN IEC 51-1	
Output signal	AC voltage	
Frequency of AC voltage	0.1 x speed	
Wave form of AC voltage	Sinusoidal with about 10% ripple	
Pole pairs/poles	6/12	
Max. radial shaft loading	GE14-09: none, GE14-091: none, GE14-10: 10 N	
Starting torque	0,01 Nm	
Vibration resistance	4g DIN IEC 60068-T2-6 increased strain, characteristic 2 (10 - 100 Hz)	
Shock resistance (impact)	300 m/s ² with 18 ms dwell time DIN IEC 60068-T2-27	
Climatic test	DIN IEC 60068-T2-30	
Operating temperature	-20 +80 °C	
Shelf temperature	-45 +85 °C	
Humidity	RH 96% maximum	
Insulation test	500 V	
Protection class	Body: IP65, drive end: IP54 for GE14-09, GE14-091, GE14-12 or IP50 for GE14-10	
Termination	GE14-09, GE14-10 and GE14-12: Quick-connect terminals 6,3 x 0,8 to DIN 46244, GE14-091: cable TEGL Ø P2 x 0,75, ca. 3,5 m	
Mechanical Connection	GE14-09 and GE14-091: connection 8 to DIN 5377, GE14-10: connection 2 to DIN 5377, GE14-12: skewing shaft with lug	
Installed position	Any	
Weight	Approx. 0.4 kg	
Standard supply	CE requirements complied with, DIN 5377, type approval by GL, LR	

Accessory to tachogenerators

Item	Description	
Pedestal, brackets and flanges for mounting of tachogenerators		
HA6	Bracket Ø 120, prepared, mounting hole Ø 40 ^{h7}	
HA6-1	Bracket Ø 120, not prepared, mounting hole Ø 40 ^{h7}	
HA8-1	Pedestal to DIN 5377, base mounting, axe height 63, mounting hole Ø 40h11	
HA8-2	Pedestal to DIN 5377, base mounting, axe height 125, mounting hole Ø 40 ^{h11}	
FL21-1	Flange Ø 120 to DIN 5377 connection 7, with bore, mounting hole Ø $40^{\rm h7}$	
FL21-2	Flange Ø 120, to DIN 5377 connection 7, not prepared, mounting hole Ø 40 ^{h7}	
Driver for connection between shaft and coupling		
ANx-xG	Different thread, diameter and slit deliverable	
Rubber coupling		
KG2-1	Rubber coupling, 10 ^{F7} bore, 50 mm length	
Wheels or pulleys of indirect drive		
RR99	Friction wheel Ø 99, additional deliverable	
RK100	V-belt pulley Ø 100, additional deliverable	
	additional by inquiry	

additional by inquiry additional information for drive and mounting see drawing

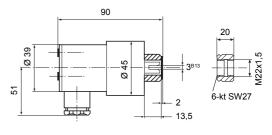
Type key / variants

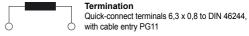
D

De	Device code			
GE	Sin	Single-phase A.C. tachogenerator		
	Type series			
	14	Compact design, calibration 1,000 rpm = 20 V/AC, upper speed range 150 3,000 1/min		
	Design			
		- 09	Termination: quick-connect terminals 6,3 x 0,8 to DIN 46244 Mechanical connection of tachogenerator: connection 8 to DIN 5377	
		- 091	Termination: cable TEGL Ø P2 x 0,75, approx. 3,5 m Mechanical connection of tachogenerator: connection 8 to DIN 5377	
		- 10	Termination: quick-connect terminals 6,3 x 0,8 to DIN 46244 Mechanical connection of tachogenerator: connection 2 to DIN 5377	
		- 12	Termination: quick-connect terminals 6,3 x 0,8 to DIN 46244 Mechanical connection of tachogenerator: skewing shaft with lug	

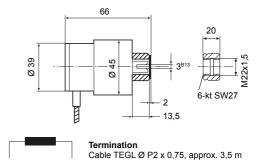
Other Data

GE14-09 with connection 8 to DIN 5377

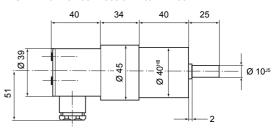


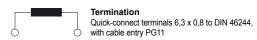


GE14-091 with connection 8 to DIN 5377

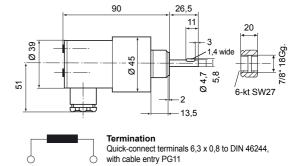


GE14-10 with connection 2 to DIN 5377





GE14-12 with skewing shaft and lug





NORIS Automation GmbH Muggenhofer Strasse 95

D - 90429 Nürnberg Germany Tel.: +49 (0)9 11/32 01-0 Fax: +49 (0)9 11/32 01-150 info@noris-automation.com www.noris-automation.com