

Habasit Group

DE-18-001203/00 pos. 1

Bevel helical Gearmotor - G series

Motor catalogue TX (Frequency 50 Hz)

Ref. MR CI 125 UO2A - 42 x 350 - 25 B6

HB3 160L 4 400-50 B5 Technical Report 1.0

Application	given data	
N.A.		

Designation: MR CI 125 UO2A - 42 x 350 - 25 B6 HB3 160L 4 400-50 B5 Mounting position B6, $n_1 = 1400$ [min⁻¹]

Accessories and special designs

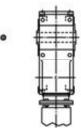
Reducer/Gearmotor specifications

Transmission ratio i		25,0
Output speed n ₂	[min ⁻¹]	56,0
Input speed n ₁	[min ⁻¹]	1400
Input power P ₁	[kW]	15,0
Output torque M ₂	[N m]	2456
Service factor <i>f</i> s		1,00
Efficiency		0,96
Mass of gear reducer (without motor)	[kg]	89
Previsional lubricant quantity	[1]	7,0
ISO viscosity grade (T 10-40 °C)	[cSt]	220
Nominal Data		
Nominal input power P _{N1}	[kW]	15,0
Nominal output power P _{N2}	[kW]	14,4
Nominal output torque <i>M</i> _{N2}	[N m]	2461
Maximum output torque M _{2max}	[N m]	3937
Verifications		
Safety factor on M_{2peak}		N.A.
Thermal power verfication		N.A.
External loads verificaton		N.A.

Motor specifications

Type Coupling dimensions DxE-P Supply Nominal power P_N Nominal speed n Mass of motor Efficiency Cos (phi) Moment of inertia J_o	[V-Hz] [kW] [min ⁻¹] [kg] [kgm ²]	HB3 160L 4 42 x 110 - 350 400 - 50 15,0 1470 133 0,92 0,810 0,1000
Nominal Data Nominal output torque M _N Starting torque M _S Maximum torque M _{max}	[N m] [N m] [N m]	97,00 252,20 291,00

Top view with M.P. B3



N.A: Not Applied

The results of calculations in this document have no validity in terms of warranty. Computing: a) are theoretical, b) are based on the assumptions for optimal working conditions specified on Rossi catalogues, c) they rely on the truthfulness of given input data for which the customer is the only responsible, d) any omitted data or not taken into account by the customer voids the entire report. All contents, and information in this document are sole property of Rossi S.p.A. It cannot be disclosed for purposes other than the scope for which it has been generated under the agreement between the Customer and an authorized Rossi representative. It cannot be reproduced (in whole or in part) without explicit written permission by Rossi S.p.A. legal representative, and in this case the intellectual property of the document remains solely of Rossi S.p.A.

Germany

Rossi GmbH e-mail: info.germany@rossi-group.com www.rossi-group.com/germany Rossi S.p.A. Via Emilia Ovest 915/A - Modena - Italy Tel. 059 330288 - Fax 059 827774 info@rossi-group.com - www.rossi-group.com

2014.05 n. 985386

02/08/2018

1/3

Standard product : Yes



Ref. MR CI 125 UO2A - 42 x 350 - 25 B6 HB3 160L 4 400-50 B5 Technical Report 1.0

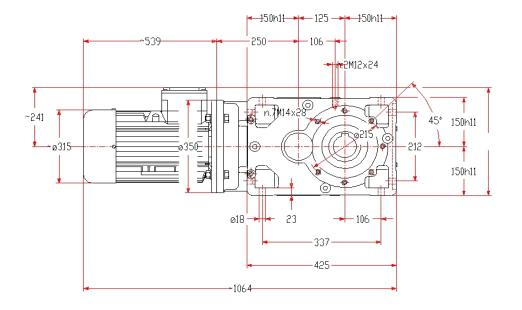
2014.05 n. 985386 **02/08/2018**

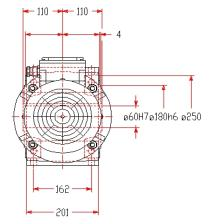
DE-18-001203/00 pos. 1

Bevel helical Gearmotor - catalogue G

Motor catalogue TX (Frequency 50 Hz)

Main Dimensions [mm] (only for standard gearbox, in case of non-standard design see the drawing on the next page)





a) The effective dimensions of electric motor may not match with the ones stated, in case of accessories etc.: consult us in case of trouble regarding the overall dimensions;

b) The position of motor terminal box shown in the dimensional drawing is the standard one and may not match with the really required position;

c) In case of brake motor the dimensional drawing always shows the release lever which is supplied only on request;

d) When offering a gearmotor without motor, motor dimensions stated in the drawing must be updated by the Customer according to the really applied motor;


Informations and warnings:

Mounting nuts: M16 UNI 5588. With screw UNI 5737, see pag. 370 Cat. G series

The results of calculations in this document have no validity in terms of warranty. Computing: a) are theoretical, b) are based on the assumptions for optimal working conditions specified on Rossi catalogues, c) they rely on the truthfulness of given input data for which the customer is the only responsible, d) any omitted data or not taken into account by the customer voids the entire report. All contents, and information in this document are sole property of Rossi S.p.A. It cannot be disclosed for purposes other than the scope for which it has been generated under the agreement between the Customer and an authorized Rossi representative. It cannot be reproduced (in whole or in part) without explicit written permission by Rossi S.p.A. legal representative, and in this case the intellectual property of the document remains solely of Rossi S.p.A.

Germany

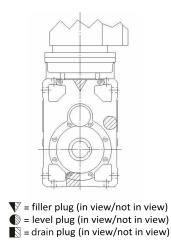
Rossi GmbH e-mail: info.germany@rossi-group.com www.rossi-group.com/germany Rossi S.p.A. Via Emilia Ovest 915/A - Modena - Italy Tel. 059 330288 - Fax 059 827774 info@rossi-group.com - www.rossi-group.com



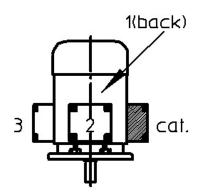
Plugs position (supplied without oil as standard)

Groove side

<



Terminal box position according to M.P.: Cat.



The results of calculations in this document have no validity in terms of warranty. Computing: a) are theoretical, b) are based on the assumptions for optimal working conditions specified on Rossi catalogues, c) they rely on the truthfulness of given input data for which the customer is the only responsible, d) any omitted data or not taken into account by the customer voids the entire report. All contents, and information in this document are sole property of Rossi S.p.A. It cannot be disclosed for purposes other than the scope for which it has been generated under the agreement between the Customer and an authorized Rossi S.p.A. legal representative, and in this case the intellectual property of the document remains solely of Rossi S.p.A.

Germany

Rossi GmbH e-mail: info.germany@rossi-group.com www.rossi-group.com/germany Rossi S.p.A. Via Emilia Ovest 915/A - Modena - Italy Tel. 059 330288 - Fax 059 827774 info@rossi-group.com - www.rossi-group.com

3/3

Standard hollow low speed shaft

7777777777777777777777777777777

