Datasheet - BNS 333-01yD

Safety sensors / BNS 333





- Thermoplastic enclosure
- Suitable for food processing industry only in combination with BPS 303
- Long life
- no mechanical wear
- 40 mm x 112 mm x 40 mm
- Insensitive to transverse misalignment
- Insensitive to soiling
- Wiring compartment
- With integral evaluation
- 1 Cable entry M 20 x 1.5



(Minor differences between the printed image and the original product may exist!)

Ordering details

Product type description

Article number

EAN code

eCl@ss

BNS 333-01YD

101169806

4030661296517

27-27-24-02

Approval

Approval



Classification

Standards

B_{10d} Opener (NC)

- notice

Mission time

notice

EN ISO 13849-1

20.000.000

at max. 20% contact load

20 Years

$$MTTF_d = \frac{B_{10d}}{0.1 \times n_{op}}$$

$$n_{op} = \frac{d_{op} \times h_{op} \times 3600 \text{ s/h}}{t_{order}}$$

Global Properties

Product name BNS 333

Standards IEC 60947-5-3, BG-GS-ET-14

Compliance with the Directives (Y/N) \Box \in Yes

Materials

- Material of the housings Plastic, glass-fibre reinforced thermoplastic

Weight 150 g
Coding available (Y/N) Yes

Monitoring function of downstream devices (Y/N) No

Prerequisite evaluation unit

Recommended safety-monitoring module

Recommended actuator BPS 300, BPS 303, BPS 303 SS

Mechanical data

Design of electrical connection Screw connection

Cable section

- Min. Cable section 2 x 0,75 mm²
- Max. Cable section 2 x 1.5 mm²

AWG-Number 15

mechanical installation conditions quasi-flush
Active area cover-side
Ensured switch distance ON 4 mm
Ensured switch distance OFF 14 mm

notice All indications about the cable section are including the conductor ferrules.

Type of actuation Magnet

Direction of motion head-on with regard to the active surface

restistance to shock 30 g / 11 ms

Resistance to vibration 10 ... 55 Hz, Amplitude 1 mm

Ambient conditions

Ambient temperature

Min. environmental temperature
 Max. environmental temperature
 +55 °C

Storage and transport temperature

Min. Storage and transport temperature
 Max. Storage and transport temperature
 Protection class

Electrical data

Integrated Safety monitoring module available (Y/N)

Cross circuit/short circuit recognition possible (Y/N)

Voltage type

VAC/DC

Switch frequency

max. 5 Hz

Switching voltage

max. 250 V

Switching current

max. 5 A

Switching capacity

Outputs

Design of control output

Number of shutters 0 piece
Number of openers 1 piece

Electrical data - Safety outputs

Number of secure semi-conductor outputs 0 piece
Number of secure outputs with contact 1 piece

Electrical data - Diagnostic output

Number of semi-conductor outputs with signaling function 0 piece

Number of outputs with signaling function that already have a contact 0 piece

LED switching conditions display

LED switching conditions display (Y/N)

Yes

- The LED is illuminated when the guard is closed.

ATEX

Explosion protection categories for gases

Explosion protected category for dusts

None

Dimensions

Dimensions of the sensor

- Width of sensor
- Height of sensor
- Length of sensor
39 mm

notice

Contact symbols shown for the closed condition of the guard device.


Included in delivery

Actuators must be ordered separately.

Indication legend

5 different directions of actuation: cover, front and below, right and left

Diagram



Note Diagram

opositive break NC contact





o____o Normally-open contact

o-t---o Normally-closed contact

Ordering code

BNS 333-01Y(1)-M20

(1)

V Actuating planes front side
R Actuating planes right-hand side
L Actuating planes left-hand side
D Actuating planes cover-side
U Actuating planes bottom

Documents

Operating instructions and Declaration of conformity (pt) 327 kB, 05.07.2012

Code: mrl_bns333_pt

Operating instructions and Declaration of conformity (it) 290 kB, 18.05.2016

Code: mrl_bns333_it

Operating instructions and Declaration of conformity (nl) 701 kB, 02.11.2010

Code: mrl_bns333_nl

Operating instructions and Declaration of conformity (pl) 298 kB, 11.02.2015

Code: mrl_bns333_pl

Operating instructions and Declaration of conformity (de) 296 kB, 26.04.2016

Code: mrl_bns333_de

Operating instructions and Declaration of conformity (jp) 1 MB, 14.12.2010

Code: mrl_bns333_jp

Operating instructions and Declaration of conformity (en) 290 kB, 26.04.2016

Code: mrl_bns333_en

Operating instructions and Declaration of conformity (fr) 295 kB, 18.05.2016

Code: mrl_bns333_fr

Operating instructions and Declaration of conformity (es) 292 kB, 18.05.2016

Code: mrl_bns333_es

Operating instructions and Declaration of conformity (da) 290 kB, 23.08.2012

Code: mrl_bns333_da

BG-test certificate (en) 559 kB, 05.01.2011

Code: z_b30p02

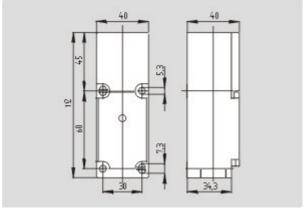
BG-test certificate (de) 571 kB, 05.01.2011

Code: z_b30p01

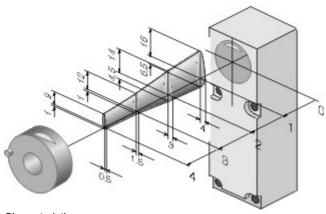
EAC certification (ru) 782 kB, 05.10.2015

Code: q_6044p17_ru

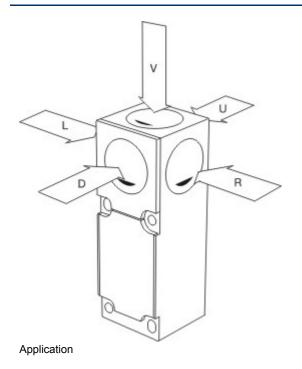
Images



Dimensional drawing (basic component)



Characteristic curve



System components

Actuator





101117076 - BPS 303

• Suitable for food processing industry

K.A. Schmersal GmbH & Co. KG, Möddinghofe 30, D-42279 Wuppertal The data and values have been checked throroughly. Technical modifications and errors excepted. Generiert am 05.12.2016 - 15:19:02h Kasbase 3.2.5.F.64I