
Limit-value switch for temperature, input NiCr-Ni-type K thermocouple



- Straightforward application
- Suitable for severe operating conditions
- **Compact construction**
- Limit value freely adjustable by drum scale
- Anti-tamper seal for drum scale
- Meet high EMC-requirements requirements
- Volt-free output as change over switch contact
- Open-circuit or closed-circuit variants available
- Reference junction for temperature compensation integrated
- Broken-wire monitoring for input signal
- Operating characteristics displayed by integrated LEDs
- Flame-inhibiting and self-extinguishing body
- Suitable thermocouples are available











Limit-value switches of series 5

Limit value switches of the series 5 are designed to monitor and process electric measured variables.

Working principle: When the actual value of the measuring signal supplied reaches the setpoint, the built-in relay will operate. The switching status of the relay contact may, for instance, be monitored or individually processed by a machine controller.

General notes on Type RTK5..

Description RTK5...

The Type RTK5.. is designed for the temperature monitoring with NiCr-Ni-type K thermocouples according to EN60584-1. The difference is evaluated between an mV-voltage at the tip of the thermocouple and that at the end of the compensating line at the limitvalue switch. A correction by the temperature at the limit-value switch applied by an integral reference junction provides information on the temperature at the thermocouple tip. No external reference sensor is required. For satisfactory working of the device, it is necessary that the compensating line be extended to the limit-value switch. Settings of the limit value are made at the short top side of the device by means of a drum scale. The scale is graduated in degrees Celsius to suit the specific measuring range. Any value on the drum scale can be selected as the limit value.

Monitoring sensor integrity

The RTK5.. type series comes equipped with broken-wire monitoring. If either or both wires to the thermocouple should be broken, the relay output will operate, the red LED will light up, and the green LED will be flashing.

Volt-free relay contact, closed-circuit or open-circuit version

A volt-free relay contact is provided as a change over switch contact for outputting and further processing. In addition, there is a choice between closed-circuit and open-circuit devices.

In the case of closed-circuit devices, the output relay is pulled up in the normal state of operation with the supply voltage applied. It drops off upon the limit-value being exceeded or if the supply voltage fails.


In the open-circuit variant, the output relay pulls up when the limit-value is exceeded with the supply voltage applied. Failure of the voltage will not result in any switching function below the limit value.

Technical Data

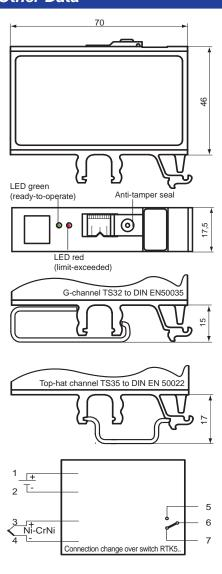
Series RTK5					
Supply voltage	U _s = 12 32 V/DC, U _p = 24 V/DC				
Ripple	< 20% U _s				
Reverse voltage protection	Integrated				
Overvoltage	2.5 times U _R up to 2 ms				
Voltage drops	100% up to 10 ms				
Power consumption	Approx. 50 mA (24 V/DC)				
Galvanic isolation	Between input signal and supply voltage				
Input signal	Thermocouple NiCr-Ni typ K according to EN60584-1				
Output contact	Volt-free change over switch contact, closed circuit or open circuit				
Maximal switching capacity	30 W (1 A at 30 V/DC; 0.5 A at 60 V/DC) 40 W (0.2 A at 220 V/AC)				
Limit value	Adjustable on tamper-proof drum scale between 0 600 °C for RTK58, 0 800 °C for RTK59				
Reproducibility	< +/- 0.2%				
Linearity of scale	< +/- 1.5%				
Hysteresis	Approx. 1.5%				
Sensor monitoring	Broken-wire RTK58 at 33,28 mV (800 °C), RTK59 at 41,27 mV (1000 °C)				
Error class	IEC51-1 1.5%				
Temperature sensitivity	< +/- 0.1% je 10 °K				
Voltage sensitivity	< +/- 0.1% for 10% change in supply voltage				
Measuring suppression	Approx. 2 s after turning on the supply voltage				
Vibration resistance	IEC60068-T2-6 15g increased strain, characteristic 2 (10100 Hz)				
Shock resistance (impact)	DIN IEC60068-T2-27 300 m/s ² with 18 ms dwell time				
Climatic test	IEC60068-T2-30				
Operating temperature	-20 °C +70 °C				
Storage temperature	-45 °C +85 °C				
Humidity	RH 96% maximum				
ESD	IEC61000-4-2 +/- 8 kV				
Electromagnetic field	IEC61000-4-3 10 V/m f=10 kHz 2000 MHz, 80% AM @ 1 kHz 10 V/m f=900 +/- 5 MHz, 50% AM @ 200 Hz 10 V/m f=1800 MHz +/- 5 MHz, 50% AM @ 200 Hz				
Burst	IEC61000-4-4 +/- 2 kV supply +/- 1 kV sensor				
Surge	IEC61000-4-5 sym. +/- 1 kV (R _i =2 Ω) asym. +/- 2 KV (R _i =2 Ω)				
HF-susceptibility	IEC61000-4-6 3 V _{pp} 80% AM @ 1 kHz f=0.01 100 MHz				
LF- susceptibility	IEC60553 3 V _{pp} 0.05 10 kHz				
Interference field intensity					
Connection	DIN46244 flat connector, gold-plated A6.3 x 0.8				
Protection class	DIN EN60529 Body IP20, terminals IP00				
Mounting	Snap-fit on top-hat channel or G-channel				
Installed position	Any				
Body material	Thermoplastic polyester, green, fire protection class V0				
Weight	55 g				
Applied standards	CE requirements complied with, DIN EN 61000-6-2, DIN EN 61000-6-4, DIN EN 50155, approved by GL, BV, LR, DNV				

Type key / variants

Input range:	0 600 °C	0 800 °C
Change over switch in closed current	RTK58	RTK59
Change over switch in open-circuit current	RTK58-A	RTK59-A



Other Data



Relay position

RTK5A RTK5A RTK5 RTK5						
Terminal	6/7	5/6	6/7	5/6		
U < limit value	х	-	-	х		
U > limit value	-	х	х	-		
Broken-wire in sensor circle	-	x	x	-		

- x = contact closed

- = contact open
The red LED is illuminated, if the limit value is exceeded



NORIS Automation GmbH Muggenhofer Strasse 95 90429 Nuremberg Germany

Tel.: +49 911 3201-220 Fax: +49 911 3201-150 sales@noris-group.com www.noris-group.com