Motorised Cable Reels



Manufactured by Cavotec Specimas



Motorised Cable Reels

Who we are

Cavotec is a multi-national group of companies serving the following industries: mining and tunnelling, ports and maritime, steel and aluminium, energy and offshore, airports, general industry and automation. In the early 1960's our main focus was the design and production of motorised cable reels primarily for manufacturers of tower cranes, harbour cranes and mining equipment. Today, Cavotec is connecting mobile equipment around the world in many diverse applications.

Where we are

The Cavotec Group consists of 7 manufacturing "Centres of Excellence" located in Canada, France, Germany, Italy, Norway and Sweden and by 5 local manufacturing units located in Australia, China, Germany and the USA. For the distribution of products and providing support to customers Cavotec has 26 sales companies which, together with a network of distributors, serve more than 30 countries in five continents. The ultimate objective is to be perceived as "local everywhere".

How we work

Our aim is to work closely with our customers in order to build long-term partnerships. To achieve this aim we have created a working environment that attracts the best people, encourages them to stay and brings out their best qualities. By producing totally reliable systems and backing them with efficient service, we strive to create true customer satisfaction.



Motorised Cable Reels

Cable reels manufactured by Cavotec Specimas are today at work in ports, terminals, mines, tunnels and industries all over the world. The small factory located just outside Milan, Italy, which started its operations in 1963, has grown into a modern, large factory of 6000 m². Local manufacturing facilities of Cavotec Specimas products have been organised in Australia, China, Sweden, UK and USA.

A number of high level qualified engineers and technicians are engaged in research and development with the aid of the most advanced CAD and 3D design technology, which allows the company to maintain the innovative lead in its field. The range of Cavotec Specimas motorised cable reels covers any application and requirement of the modern industry.

Cavotec Specimas also produces a complete line of slipring columns as well as the Panzerbelt, an efficient and economic system for the protection of power cables in ports and terminals. Cavotec Specimas is committed to quality in products as well as in service. Its aim is to provide the highest quality standard, as confirmed by the ISO 9001 certificate received from TÜV, a well known German certification and approval organisation.

Cavotec Group Organization

As shown here the Cavotec Group is organized to support its customers around the world through its manufacturing units and local sales companies. Each Cavotec manufacturing company, no matter where it is located, aims at being a market leader in its field by providing innovative and reliable products to Group customers. Each Cavotec sales company, in the 26 countries where they operate, aims at better serving its local market following the Cavotec sales with the last

the Group philosophy "to be local everywhere".

Manufacturing network

Centres of Excellence

Canada

Cavotec Gantrex Canada Crane Rail Systems

France Cavotec RMS

Spring Driven Reels

Germany

Cavotec Alfo Spring Driven Reels Slipring Columns Cavotec Fladung Aircraft Support Systems Security Systems

Italy

Cavotec Specimas Motorized Cable Reels Panzerbelt Cable Protection Slipring Columns

Norway

Cavotec Micro-control Radio Remote Controls

Sweden Cavotec Connectors Electrical Plugs & Sockets

New Zealand Cavotec MoorMaster Automated Mooring Systems

Sales network

Cavotec Sales Companies

Cavotec Australia Cavotec Belgium* Cavotec BeNeLux Cavotec Brazil* Cavotec Chila Cavotec China Cavotec Denmark Cavotec Finland Cavotec France

* Branch Office

Cavotec Germany Cavotec Hong Kong Cavotec India Cavotec Italy Cavotec Korea Cavotec Latin America Cavotec Mexico Cavotec Middle East Cavotec Norway

Local Manufacturing

Cavotec Australia

Motorized Cable Reels

Cavotec China

Product Assembly

Product Assembly

Cavotec USA

Product Assembly

Cavotec Sweden

Australia

China

Sweden

USA

Group Partners

Gantry Crane Rail Systems

Italy

Brevetti Stendalto Cable Chains Prysmian (Pirelli) Flexible Cables Tratos Cavi Flexible Cables

New Zealand Mooring Systems Ltd Automated Mooring Systems

Cavotec Russia* Cavotec Singapore Cavotec Sweden Cavotec Turkey Cavotec UK & Ireland

Cavotec UK & Ireland Cavotec USA Cavotec Gantrex Canada Cavotec Gantrex South Africa

Belgium Gantry



Contents

General Information	page 6
Guidelines for cable reels selection	page 8
_	
INTERMITTENT DUTY	
Cavotec Hydrodynamic System	page 12
Cavotec Pull & Store System	page 18
_	
Continuous Duty	
Cavotec Torque Motor System	page 20
Cavotec Reel Control (CRC)	page 24
_	
SPREADER REELS	
Cavotec Spreader Reels	page 28
_	
MAIN REEL COMPONENTS	
Collectors 600V/1kV	page 30
KP Brush	page 30
Medium Voltage Collectors	page 31
Swivels	page 31
Fibre optic rotary accumulator	page 32
Cable Guides	page 33
The Cavotec Specimas Service	page 34

General Information

Milestones in innovation

- 1963 Hydrodynamic Torque Unit First motorised cable reel using standard squirrel cage motor.
- 1965 Adjustable Monospiral Drum First not fully welded and adjustable monospiral drum system.
- 1969 Modular Reel First motorised reel produced in separate sub-components.
- 1973 K-series signal collector Highly compact air insulated signal ring collector.
- 1975 Panzerflex flexible cables Development of special reeling cable with Palazzo cable manufacturer.
- 1977 Pull & Store cable reel
- 1978 Panzerbelt cable protection First flexible cable protection system for crane applications (patented).
- 1980 **KK-Collectors** State of the art collector for harbour cranes.
- 1982 Kp-brush system First multi-contact brush gear.
- 1986 Electro-magnetic reel Introduction of electro-magnetic clutch designed especially for cable reel applications.
- 1992 **FO-Fibre optic rotary device** Planetary fibre optic accumulator device (patented).
- 1993 **T-series gear-boxes** For continuous duty applications.
- 1994 Super Panzerbelt (patented)
- 1994 New Permanent Magnet Clutch design (patented)
- 1995 CTC Cavotec Torque Control Technology for high speed reels.
- 1995 Marine Propulsion Sliprings
- 1996 Spreader reels
- 2002 Cavotec Airport Caddy
- 2003 Alternative Maritime Power Supply Systems
- 2005 First Reels for 300 m/min continuous service
- 2006 Mooring Systems for Salalah

Specimas was started in 1963 in Milan by Vittorio Baldoni, a creative Italian engineer who has given an acknowledged contribution to technological development in the field of motorised cable reels. The first customer of the company was Potain, the French world market leader in tower cranes, which is still today a key-customer after having purchased many thousands of Specimas reels.

Thanks to its highly innovative engineering ideas, Specimas became famous quickly: a tradition which has been kept alive through the years by more than 20 major innovations in cable reel technique, including well-known concepts such as Hydrodynamic torque units, Pull & Store reels, Panzerbelt cable protection system, and multi-contact brush-gear for collectors.


The first Cavotec company was incorporated in Sweden in 1974 as the distributor of Specimas and other electrical equipment, concentrating in power supply for mining and tunnelling, as well as crane equipment. Ten years later in 1984, Cavotec AB, which in the meantime had become one of the major distributors of Specimas products, purchased Specimas. At this point it was decided to develop Specimas as a manufacturing company specialized in cable reels, while Cavotec concentrated in establishing a network of Cavotec sales and service companies for its world-wide marketing activities.

In 1990 the Cavotec Group purchased the cable reel manufacturing company CTA in Italy and established in Sweden Power Connectors AB, a company devoted to the production of industrial plugs & sockets. In 1997 the Group acquired Alfo GmbH, a German spring reel manufacturer, and in 1999 RMS S.A., a French hose reel manufacturer.

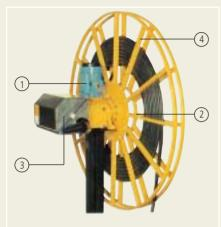
In 2001 Specimas changed its name to Cavotec Specimas. In the year 2002 the Cavotec Group acquired Gantrex USA, a major American manufacturer of rail fastening systems. In 2004 the Cavotec Group became the majority shareholder in Fladung GmbH a world leader in airport support systems.



Potain tower crane - 1966.



Guidelines for cable reel selection



1. Motor (with drive)

Standard squirrel cage motor, according to IEC Norms. Alternatively, the cable reel can be supplied with a pneumatic or hydraulic motor.

2. Gearbox or Torque Unit

7 gearboxes and 8 torque units are available with variable output torque from 10-1200 daNm.

3. Collector

Standard sizes of collectors are available for power and signals, Current ratings vary from 10 to 2400 Amp, voltages from and voltages up to 30kV. We also manufacture custommade collectors exceeding the above parameters.

4. Drum

Cavotec Specimas drums are composed of standard elements and can easily be adjusted to the required width. Standard drums sizes vary from 300 mm to 8700 mm diameter and more. The correct selection of a motorised cable reel is of great importance. Cavotec Specimas engineers are at your disposal and can assist in an accurate selection for each and every application.

Motorised cable reels are usually divided into applications for Horizontal and Vertical Reeling, and a distinction is made between Intermittent Duty and Continuous Duty applications.

For Intermittent Duty applications, Cavotec Specimas normally uses the **Hydrodynamic System**, which is particularly suitable due to its simplicity and high reliability. Compact design, even torque output in reeling and unreeling mode, standard motor and low maintenance are some of the features of this system leading to the production of many thousands of units. Normal torque outputs are 10-700 daNm with speeds from 10-60 m/min.

For Continuous Duty applications, Cavotec Specimas uses the family of T-series gearboxes, which can be used with several drive systems. In order to optimise costs and technique, Cavotec Specimas uses different drive systems for different applications and sizes. Typical selections are:

Torque Motor

for small reels and slow speed applications (5-40 daNm and 0-60 m/min).

Cavotec Reel Control (CRC)

for the largest reels (torque output 40-750 daNm).

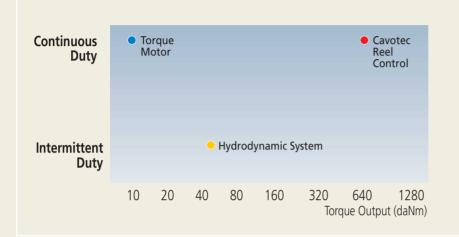
Motorised cable reels normally consist of 5 main components, namely:

- 1. Motor (with drive)
- 2. Gearbox or Torque Unit
- 3. Collector
- 4. Drum
- 5. Cable guide

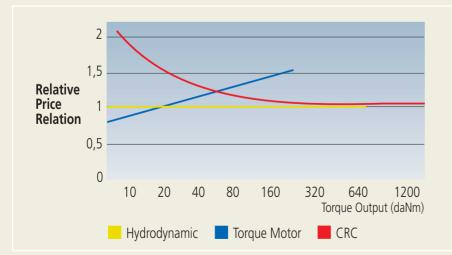
Cavotec Specimas reels can be fitted with different drums such as monospiral, random lay, parallel lay and Pull & Store configuration.

Collectors are available for low and high voltage, up to 30kV, with standard amperage capacities up to 2400 Amps. Motors are standard squirrel cage motors for all reels, except the torque motor reels. Motorised hose reels are also available in standard sizes for any pressures and for up to hose sizes 1/4" to 8".









Range of Cavotec Specimas cable reel systems

The chart to the left shows the available Cavotec Specimas cable reel systems for **Continuous Duty** and **Intermittent Duty** applications and their normal working ranges.

For **Continuous Duty**, Cavotec Specimas can offer the following drives: Torque Motor and Cavotec Reel Control (CRC) - all using T-series gearboxes.

For **Intermittent Duty**, Cavotec Specimas offers its well-known Hydrodynamic System with a range of 8 torque units from 10 to 700 daNm these units can also be used for applications with higher duty cycles under certain circumstances.

Typical cable reel applications

The chart to the left shows different typical cable reel applications related to the most suitable cable reel system and drive. Cavotec Specimas designs and supplies a great variety of motorised cable reels for almost any application. Production is based on a large number of standard sub-components which can be combined easily in order to satisfy most needs and requirements. Special designs are made on request.

Cost-efficiency of the Cavotec Specimas cable reel systems

Since reeling application parameters (eg. speed, cable size, installation high) can vary greatly, it becomes necessary to use different systems and drives to satisfy all needs. These systems have also different cost-efficiencies, as illustrated in simple, but generalised terms, in the diagram to the left.

It is of great importance to choose the correct system for each application, in order to achieve optimal cost-efficiency. Our aim is to offer our customers the most suitable technical solution and the best quality at the lowest possible price.

From:		To:
Date:	Enquiry No	
Person in charge):	

To:			

CABLE & HOSE REEL – ENQUIRY FORM

Please provide as much information as possible. Assumptions will be made where data is incomplete

APPLICATION DESCRIPTION


Machine type:		Application/use:	
Machine main power supply	V/Hz	Max. simultaneous power consumption	kW
Machine control power supply	V/Hz	Cable reel duty cycle	ED%
Cable reel motor supply	V/Hz	Ambient temp. (min/max)	°C
Atmospheric conditions/presence	e of corrosive eleme	ents:	

CABLE DETAILS

Nominal cable voltage	V/AC	Hose internal diameter	mm inch	
N° of cores and cross section	mm²	Hose working pressure bar	psi 🗌 kPa 🗌 🗌	
Cable outer diameter	mm	Hose outer diameter	mm	
Cable weight	kg/m	Hose weight (empty)	kg/m	
Max. allowable tension	Ν	Max. allowable tension	Ν	
Optic fibres included	YES	Fluid carried	Туре	
Optic fibre type µm	N° of fibre:			

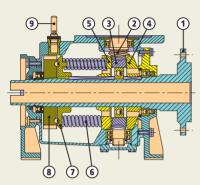
CABLE DETAILS							
Horizontal Reco	very (tick the appl	icable box)	Vertical Recovery (tick the applicable box)				
□Mobile	Stationary	□f max=	□Vertical downwards	□Vertical upwards			
Mobile reel	Fixed reel	Cable suspended	h i				
Feed point location	on 🗌 Centre of	runway		·			
	🗆 End of ru	nway					
Active reeling leng	gth	m	Active reeling length	m			
Max. travel speed		m/min	Max. hoist speed	m/min			
Acceleration	m/sec ²	🗌 sec	Acceleration] m/sec ² 🗌 sec			
Installation height	: (h)	m	Installation height (h)	m			
(distance from drun	n centre to cable dep	osit level)	(total suspended length from drum centre to cable end)				
Drum type:	Monospiral	□ Wide randor	n lay 🗌 Level wind N°	of cable dead turns			
-							

Comments and Additional Requirements:



Cavotec Hydrodynamic System

INTERMITTENT DUTY



In the torque unit, represented in the sectional drawing above, the clutch is the main component which allows the constant torque output. The bronze crown gear (3), driven by the motorised worm screw (2), is freely mounted on the drum shaft (1). Its surfaces are specially machined. The two friction plates (4,5) are mounted on both sides of the crown gear. These are made of steel and are fixed to the drum shaft with a key.

The friction plates are also specially machined so that whilst turning, an oil film is created between the crown gear and the two plates, thus transmitting the torque to the drum shaft.

In order to adjust the clutch to obtain the required output, the torque unit has an adjustable spring assembly, which consists of the rear friction plate (5), a series of springs (6), the spring holder plate (7) and the torque regulating nut (8).

The rear friction plate is fixed to the drum shaft with a key, but can slide along the shaft axis. The torque regulating nut is screwed onto the drum shaft and pushes against the spring holder plate through a series of steel balls. The torque can therefore be adjusted by placing the torque regulating key (9) upside down into the torque unit. With the torque regulating nut held in position, the drum can be turned manually, thus increasing or decreasing the pressure on the spring assembly, and thereby increasing or decreasing the torque output of the clutch to the necessary output level. The Cavotec Specimas hydrodynamic torque unit was introduced to the market in 1963. At the time it was the only alternative cable reel system to the traditional torque motor reels, and it was the first system which used conventional squirrel cage electric motors.

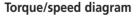
Still the most unique feature of the Cavotec Specimas hydrodynamic system is that its clutch is acting directly on the main drum shaft.

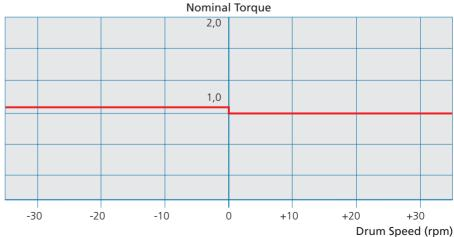
This gives an even torque output in reeling and unreeling modes, independently of clutch slip or reeling speed, thus assuring a long life for the cable.


The diagram below shows the typical torque/speed diagram for a hydrodynamic torque unit with an unbeaten even torque output. The torque variation due to slip or reeling speed does not exceed 5-10% depending on the torque unit size.

Due to its unique patented design, the Cavotec Specimas hydrodynamic system provides a simple and rational solution for many cable and hose reel applications. The system is based on a gearbox in which a reduction gear, clutch and brake are built as one unit. It provides a constant torque output, allowing an even recovery of any type of cable. The Cavotec Specimas hydrodynamic cable reel is driven by a standard squirrel cage motor but can also be supplied with a hydraulic or pneumatic motor. Another major advantage is that the torque can easily be readjusted on site. This way, the tension of the cable may be reduced or increased according to the actual requirements.

Cavotec Specimas hydrodynamic cable reels are at work throughout the world on harbour cranes, container cranes, mining machines and mobile cranes.

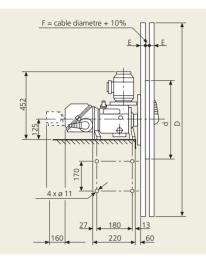






Hydrodynamic Reels - Low Voltage

INTERMITTENT DUTY



Torque unit 10.0

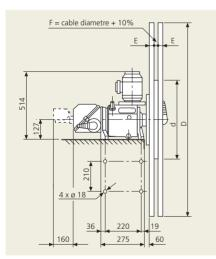
Reduction 1:42 – Nominal torque 100 Nm weight: 35 kg

Motor (va	alues for 4	00V, 50Hz)	Flange S	Size 80	Collector 600 V, IP	55			
No. of poles/	kW	Amp	Reel spe (m/min)	ed	Туре		K12	K412	K424
rpm			d=300	d=500					
4/1410	0,75	2,1	32	53	N° rings		12	4	4
6/920	0,55	1,8	21	35	Nominal amperage	Amp	30	120	240
8/700	0,18	1,0	15	26	Continuous rating	Amp	16	60	120
Motor we	ight: 9 Kg				Weight	Kg	9	8	TBC

Drum di	mensions		Approximate							
D			weight (Kg)	Туре	Сара	city (m	etres)			
700	300	20	15	10.0 M 307	7	6	9	9		
900	300	20	17	10.0 M 309	16	14	20	18	13	10
1000	500	40	20	10.0 M 510	18	15	22	20	15	12
1200	500	40	24	10.0 M 512	31	27	36	34	25	21
1400	500	40	28	10.0 M 514	46	40	54	51	38	32
1600	500	40	39	10.0 M 516	64	56	75	71	54	46

These tables only give an indication of general capacity and size. Always ask Cavotec Specimas for a specific quotation.

Cable size	mm²	7x	12x	4x	4x	4x	4x
		2,5	2,5	4		10	16
Outer diameter	~ mm	24	27	21	22	28	32
Amperage rating	~ Amp	24	24	33	43	60	80
Weight	~ kg	0,7	0,9	0,55	0,7	1,1	1,5



Torque unit 20.0

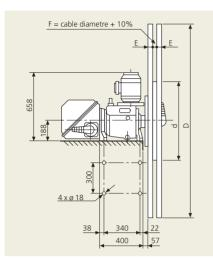
Reduction 1:60 – Nominal torque 200 Nm *weight: 55 kg*

Motor (values for 400V, 50Hz) Flange Size 80					Collector 600 V, IP 55						
No. of poles/	kW	Amp	Reel speed (m/min)		Туре		Туре		K12	K412	K424
rpm			d=300	d=500							
4/1420	1,5	3,7	37	60	N° rings		24	4	4		
6/930	1,1	3,4	24	39	Nominal amperage	Amp	30	240	400		
8/700	0,55	2,3	18	29	Continuous rating	Amp	16	120	200		
Motor we	ight: 15 K	g			Weight	Kg	9	9	12		

Drum di	mensions		Approximate	Monospiral reel						
D			weight (Kg)	Туре	Capa	acity (m	etres)			
1000	500	40	20	20.0 M 510	13	10	12			
1200	500	40	24	20.0 M 512	22	18	22			
1400	500	40	28	20.0 M 514	34	28	33	27		
1600	800	40	40	20.0 M 816	40	34	40	32	29	23
1900	800	40	52	20.0 M 819	64	54	64	52	47	39
2200	800	40	63	20.0 M 822	93	79	92	75	68	57

These tables only give an indication of general capacity and size. Always ask Cavotec Specimas for a specific quotation.

Cable size	mm²	18x 2,5	24x 2,5	4x 4x 16 25	4x 3x50 35 3x10
Outer diameter	~ mm	31	35,6	31,2 37,1	40,3 46,7
Amperage rating	~ Amp	14,4	12,8	83 110	137 170
Weight	~ kg	1,27	1,67	1,47 2,16	2,72 3,4



Torque unit 40.0

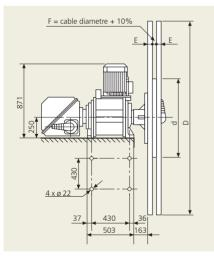
Reduction 1:63 – Nominal torque 400 Nm weight: 125 kg

Motor (va	alues for 4	00V, 50Hz)	Flange S	ize 100/112	Collector 600 V, IP	55			
No. of poles/ rpm	kW	Amp	Reel spe (m/min) d=800		Туре	К24	K440	K460	
4/1430	3,0	6,9	57	86	N° rings		24	4	4
6/930	2,2	5,8	37	56	Nominal amperage	Amp	30	400	600
8/690	1,5	4,6	28	42	Continuous rating	Amp	16	200	300
Motor we	Motor weight: 23-31 Kg				Weight	Kg	9	12	35

Drum di	mensions		Approximate	Monospiral reel						
D			weight (Kg)	eight (Kg) Type Capacity (metres)						
1400	500	40	28	40.0 M 514	34	28	24	19	17	15
1600	800	40	40	40.0 M 816	40	34	29	23	21	19
1900	800	40	52	40.0 M 819	64	54	47	39	34	32
2200	800	40	63	40.0 M 822	93	79	68	57	51	47
2500	1200	60	136	40.0 M 1225	109	93	81	68	61	57
2800	1200	60	148	40.0 M 1228	147	126	110	93	83	78

These tables only give an indication of general capacity and size. Always ask Cavotec Specimas for a specific quotation.

y	Cable size	mm²	18x 2,5	24x 2,5	4x 35	3x50 3x10		
	Outer diameter	~ mm	31	35,6	40,3	46,7	51,4	54,2
	Amperage rating	~ Amp	14,4	12,8	137	170	210	254
	Weight	~ kg	1,27	1,67	2,72	3,4	4,4	5,5



Torque unit 120.0

Reduction 1:90 – Nominal torque 1200 Nm weight: 316 kg

Motor (va	alues for 4	00V, 50Hz)	Flange	e Size 132	Collector 600 V, IP 55							
No. of poles/ rpm	kW	Amp	Reel s (m/mii d=120		Туре		K12	K412	K424			
4/1440	7,5	16	60	75	N° rings		4	4	4			
6/940	5,5	12,7	39	49	Nominal amperage	Amp	400	600	1200			
8/710	3,8	9	29	37	Continuous rating	Amp	200	300	600			
Motor wei	ght: 50 K	g			Weight	Kg	12	35	48			

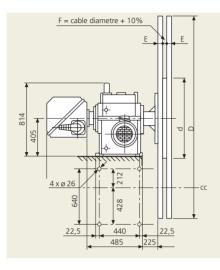
Drum di	mensions		Approximate	Monospiral reel						
D			weight (Kg)	Туре	Capa	acity (m	etres)			
2200	800	40	63	120.0 M 822	68	57	51	47	40	39
2500	800	40	75	120.0 M 825	93	78	70	65	56	54
3100	1200	60	160	120.0 M 1231	142	120	107	101	88	85
3800	1200	80	360	120.0 M 1238	230	196	176	165	144	139
4000	1500	100	380	120.0 M 1240	246	209	188	177	155	149
4300	1500	100	450	120.0 M 1543	292	249	224	211	184	178

These tables only give an indication of general capacity and size. Always ask Cavotec Specimas for a specific quotation.

Cable size	mm²	4x 35	3x50 3x10			3x120 3x25	3x150 3x25
Outer diameter	~ mm	40,3	46,7	51,4	54,2	61,1	62,9
Amperage rating	~ Amp	137	170	210	254	296	340
Weight	~ kg	2,72	3,4	4,4	5,5	6,8	7,94

Hydrodynamic Reels - Low Voltage

INTERMITTENT DUTY



Torque unit 200.0/300.0

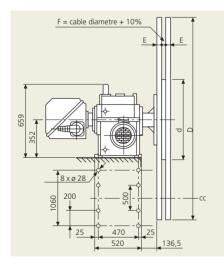
Reduction 1:186/1:237 – Nominal torque 2000/3000 Nm *weight: 610 kg*

Motor (va	alues for 4	00V, 50Hz)	Flar	nge S	ize 13	32	Collector 1000 V, IP 55							
No. of poles/ rpm	kW	Amp	(m/ı	l spe min) 500	ed d=2	000	Туре		K440	K460	K4121			
4	7,5	16,5	36	28	48	38	N° rings		4	4	4			
6	5,5	12,7	23	18	31	24	Nominal amperage	Amp	400	600	1200			
8	3,8	9	17	14	23	18	Continuous rating	Amp	16	60	120			
Motor wei	ight: 50 Kg	g					Weight	Kg	12	35	48			

Drum d	imensions		Approximate	Monospiral reel						
D			weight (Kg)	Туре	Сара	city (me	etres)			
3500	1200	80	320	200.0/300.0 M1235	190	161	145	136	118	114
3800	1200	80	360	200.0/300.0 M1238	230	196	176	165	144	139
4300	1500	100	450	200.0/300.0 M1543	292	249	224	211	184	178
5000	1500	100	640	200.0/300.0 M1550		352	317	300	262	254
5500	2000	120	820	200.0/300.0 M2055			371	350	307	298
6000	2000	120	1160	200.0/300.0 M2060			455	430	377	365

These tables only give an indication of general capacity and size. Always ask Cavotec Specimas for a specific quotation.

Cable size	mm ²	4x	3x50				3x150
		35	3x10	3 ⁺ 16	3x16	3x25	3x25
Outer diameter	~ mm	40,3	46,7	51,4	54,2	61,1	62,9
Amperage rating	~ Amp	137	170	210	254	296	340
Weight	~ kg	2,72	3,4	4,4	5,5	6,8	7,94



Torque unit 550.0/700.0

Reduction 1:202/1:256 – Nominal torque 5500/7000 Nm weight: 1000 kg

Motor (va	alues for 4	00V, 50Hz)	Flar	nge S	ize 13	32	Collector 1000 V, IF	° 55			
No. of poles/ rpm	ooles/ kW Amp (m/min) pm d=2000 d=3				000	Туре		K440	K460	K4121	
4	7,5	16,5	44	35	67	52	N° rings		4	4	4
6	5,5	12,7	29	23	43	34	Nominal amperage	Amp	400	600	1200
8	3,8	9	22	17	33	26	Continuous rating	Amp	16	60	120
Motor we	ight: 50 K	g					Weight	Kg	12	35	48

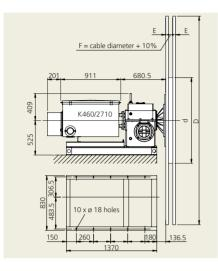
Drum d	imensions		Approximate	Monospiral reel						
D			weight (Kg)	Туре	Сара	city (me	etres)			
6000	2000	100	1160	550.0/700.0 M2060	589	504	455	430	377	365
6500	2500	120	1550	550.0/700.0 M2560	667	571	516	488	429	415
6500	2500	120	1550	550.0/700.0 M2565	667	571	516	488	429	415
7000	2500	120	2000	550.0/700.0 M2570		681	615	581	511	496
7300	2500	150	2500	550.0/700.0 M2573			678	641	564	547
7300	3000	150	2500	550.0/700.0 M3073			640	605	533	516

These tables only give an indication of general capacity and size. Always ask Cavotec Specimas for a specific quotation.

Cable size	mm²	4x 35	3x50 3x10		3x95 3x16		3x150 3x25
Outer diameter	~ mm	40,3	46,7	51,4	54,2	61,1	62,9
Amperage rating	~ Amp	137	170	210	254	296	340
Weight	~ kg	2,72	3,4	4,4	5,5	6,8	7,94

Hydrodynamic Reels - Medium Voltage

INTERMITTENT DUTY



Torque unit 200.0/300.0

Reduction 1:186/1:237 – Nominal torque 2000/3000 Nm weight: 610 kg

Motor (v	alues for 40	00V, 50Hz)	Flar	nge S	ize 13	32 Collector 1000 V, IP 55								
No. of poles/	kW	Amp	(m/ı	l spe min)			Туре		K460,	/2710	K460/	2713	K460	/4522
rpm		465	d=1			000		1.1.4		-				
4	7,5	16,5	36	28	48	38	Nominal voltage	kV	6	-	10			20
6	5,5	12,7	23	18	31	24	Max. voltage	kV	7,	,2	12	2	2	24
8	3,8	9	17	14	23	18	N° rings		4	1	4			4
							Nominal amperage	Amp	60)0	60	0	6	00
							Continuous rating	Amp	30)0	30	0	3	00
Motor we	eight: 50 Kg	J					Weight (basement included) Kg	19	90	21	0	3	50
Drum dir	mensions		Арр	oroxii	nate		Monospiral reel							
D			wei	ght (Kg)		Туре		Cap	acity (r	netres)			
3500	1200	80	320	0			200.0/300.0 M1235	5	145	98	136	96	104	94
3800	1200	80	360	0			200.0/300.0 M1238	3	176	120	165	118	127	115
4300	1500	100	450	0			200.0/300.0 M1543	3	224	154	210	151	163	147
5000	1500	100	64(0			200.0/300.0 M1550)	318	219	299	216	233	211
5500	2000	120	820	0			200.0/300.0 M2055	5	372	258	350	254	273	248
6000	2000	120	116	0			200.0/300.0 M2060)	456	317	429	312	336	305

These tables only give an indication of general capacity and size. Always ask Cavotec Specimas for a specific quotation.

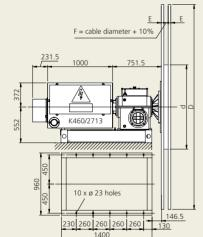
Cable size	mm²	3x35 3x10	3x120 3x25		3x95 3x25		
Outer diameter	~ mm	40,3	46,7	51,4	54,2	61,1	62,9
Amperage rating	~ Amp	137	170	210	254	296	340
Weight	~ kg	2,72	3,4	4,4	5,5	6,8	7,94

Torque unit 550.0/700.0 Reduction 1:202/1:256 – Nominal torque 5500/7000 Nm weight: 1000 kg

Motor (v	alues for 4	00V, 50Hz)	Flar	nge S	ize 13	32	Collector 1000 V, IP	55						
No. of			Ree	l spe	ed									
poles/	kW	Amp	(m/	min)			Туре		K460	/2710	K460/	2713	K460)/4522
rpm			d=1	500	d=2	2000								
4	7,5	16,5	44	35	67	52	Nominal voltage	kV	(5	1	0		20
6	5,5	12,7	29	23	43	34	Max. voltage	kV	7	,2	1	2		24
8	3,8	9	22	17	33	26	N° rings		4	1	L	ļ		4
							Nominal amperage	Amp	60	00	60	0	6	600
							Continuous rating	Amp	30	00	30	0	3	00
Motor we	eight: 50 Kg)					Weight (basement included) Kg	19	90	21	0	3	50
Drum dir	nensions		App	oroxir	nate		Monospiral reel							
D			wei	ght (Kg)		Туре		Cap	bacity (I	metres)			
6000	2000	100	116	0			550.0/700.0 M2060)	456	317	429	312	336	305
6500	2500	120	155	0			550.0/700.0 M2560)	517	361	487	355	382	347
6500	2500	120	155	0			550.0/700.0 M2565	;	517	361	487	355	382	347
7000	2500	150	200	0			550.0/700.0 M2570)	616	431	580	424	456	414
7300	2500	150	250	0			550.0/700.0 M2573	}	680	476	640	468	503	457
7300	3000	150	250	0			550.0/700.0 M3073	8	641	449	604	443	475	432

These tables only give an indication of general capacity and size. Always ask Cavotec Specimas for a specific quotation.

Cable size	mm²	3x35 3x10	3x120 3x25		3x95 3x25		3x50 3x10
Outer diameter	~ mm	51,3	71,6	54,3	72,6	68	74,2
Amperage rating	~ Amp	130	281	105	240	137	172
Weight	~ kg	3,54	8,21	3,38	7,14	5,44	6,22



Cavotec Pull and Store System

INTERMITTENT DUTY

Cavotec Specimas Pull and Store reels are today working all over the world in about 1200 installations. The system has provided a simple solution to the problem of cable over-tensioning in high lift applications. The motorised Pull reel lifts the cable with constant reeling radius, while the Store reel collects the cable on the main drum.

By splitting the work to Pull and to Store the cable on two separate torque units –

F = cable diameter + 10%

231.5

50

1100

K460/4517

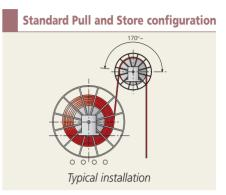
ø 23 holes

50 260 260 20

146.5

each with even torque output – Cavotec Specimas introduced in 1977 a simple system for cable protection. The system becomes intrinsically safe, featuring an integrated over tension limitation, without the need for more sophisticated and sensitive torque control systems.

The Pull & Store can also be supplied with CRC drives on both units.



Store reel

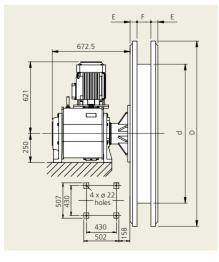
				Collector MV, IP 55							
				Nominal voltage		6	<v< td=""><td>10</td><td>kV</td><td>20</td><td>DkV</td></v<>	10	kV	20	DkV
				N° rings		4	4	4			4
				Nominal amperage	Amp	60	00	600		6	00
				Continuous rating	Amp	300		300		3	00
Drum di	mensions		Approximate	Store reel	Reeli	na					
Druin ui											
D	d		weight (Kg)	Туре		Capa	city (me	tres)			
6000	2000	100	1160	300.0 M 2060		378	347	365	341	336	306
6500	2000	120	1150	300.0 M 2065		454	417	439	410	404	368
7000	2500	150	2000	550.0 M 2570		512	471	495	463	456	416
7500	2500	150	2500	550.0 M 2573		565	519	546	511	503	459
7300	3000	150	2500	700.0 M 3073		534	491	516	483	475	434
8500	4000	180	4000	700.0 M 4085		686	631	663	621	612	559
These tabl	es only give a	in indicatio	on of general capacity	Cable size	mm ²	3x70	3x95	3x50	3x70	3x35	3x50

and size. Always ask Cavotec Specimas for a specific quotation.

700.0 101 4005		000	051	005	021	012	555
Cable size	mm²	3x70	3x95	3x50	3x70	3x35	3x50
		3x16	3x16	3x10	3x16	3x10	3x10
Outer diameter	~ mm	61	66	63	67	68	74
Amperage rating	~ Amp	220	268	178	220	143	178
Weight	~ kg	5,6	6,6	4,9	5,9	5,4	6,2

Pull reel

Drum	Drum dimensions		Approximate	Pull reel		Liftir						
D				weight (Kg)	Туре		Capa	city (me	etres)			
1600	1200	40	120	50	40.0	P 1216	7	6	8	6	7	6
1900	1500	50	120	58	120.0	P 1519	17	14	20	16	18	15
2200	1800	50	120	65	120.0	P 1822	14	12	16	13	15	13
2400	2000	60	120	100	200.0	P 2024	26	22	30	24	27	23



Comparison of cable tensions between Monospiral and Pull and Store reels

If the cable tension is not monitored and controlled it will vary in a reel application mainly due to the characteristics of the clutch, the reeling diameter and the inertia of the drum and cable. Below follows a comparison of Monospiral and Pull and Store application using the hydrodynamic torque units. The data used are for a typical application on a ship-toshore crane.

Application data

Ship-to-shore crane
11 kV
diameter 58 mm
weight 5,1 kg
460 m
46 m/min
5 s
20 m
40 % ED

Monospiral reel

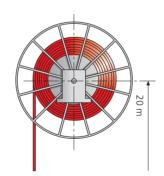
The diagram to the right shows the cable tension as a function of the number of turns of the cable on the drum in a monospiral application. In a monospiral reel with a constant torque output the cable tension increases as the reeling diameter decreases. This varies also depending on the reeling or unreeling mode. As illustrated here it is not unsual that the maximum tension allowed on the cable is exceeded in a monospiral application - especially when there is a big ratio between drum inner and outer diameter.

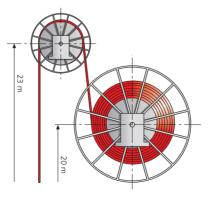
Pull and Store reel

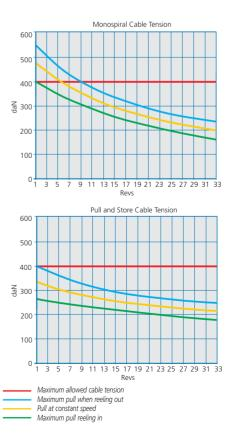
The diagram to the right shows the cable tension as a function of the number of turns of the cable on the drum in a Pull and Store system based on the same data as above. In the Pull and Store reel, the cable tension is limited mainly by the fact that the Pull reel lifts the cable with a constant radius. It varies also depending on the reeling or unreeling mode and due to inertia of drum and cable. Through the use of a Pull and Store configuration it is possible to limit the maximum tension of the cable within the allowed limits, as shown in the diagram, without the need of sophisicated torgue control.



Pull and Store reels in action at Everglades Terminal, USA.

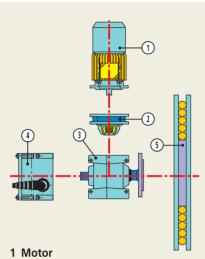






Cavotec Torque Motor System

CONTINUOUS DUTY



Self-braking torque motor

2 Pre-reducer

Mounted between torque motor and main gearbox to adapt motor torque and speed to required values.

3 Gearbox

This is the basic component of the Cavotec Specimas system. It adapts motor speed and torque to the requirement of the applocation

4 Collector

The purpose of the slipring assembly is to allow the reeling of the cable onto the drum without torsional strain. Cavotec Specimas slipring assemblies are monobloc units, they are selfcontained and fitted directly onto the torque unit shaft.

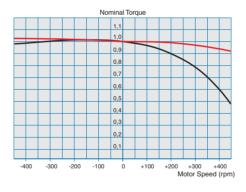
5 Drum

Cavotec Specimas drums are of modular design, using standard components, offering a wide range of selections. Drums are manufactured from steel tubing and surface treated to withstand tropical and corrosive marine conditions.

Drums with small diameters are manufactured from sheet and are welded.

All assembly bolts are in stainless steel.

The Cavotec Specimas torque motor for cable reels has been designed to provide a virtually constant torque in reeling and unreeling mode. The system is also designed for continuous duty. The resulting mechanical cable tension could be compared to a hydrodynamic system. This has been obtained by using a torque motor with a very flat torque/slip curve. The motors are used up to maximum of \pm 400 rpm and, within this range, the torque fluctuation is approximatley 10%. Besides the motor characteristics, the gearbox



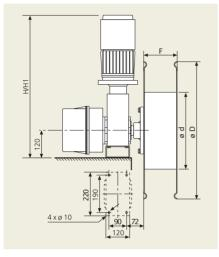
efficiency also influence the traction to which the cable is submitted. The Cavotec Specimas T-series gearboxes are designed with this in mind. They incorporate a monoshaft planetary gear which makes them highly reversible. The torque motors are equipped with an electro-magnetic brake and are servo-ventilated. The standard protection class is IP55 and the motors are suitable for environment temperatures up to 40°C. Special ventilation and motor insulation are supplied for higher temperature ranges.

Torque/slip diagram

Cavotec Specimas torque motor Conventional torque motor



A vertical reel application at work in a steel mill.



Reducer T2 with torque motor

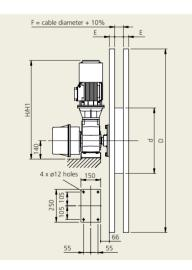
Nominal torque 100 Nm

Reduce	er T2		Reeling	speed (r	n/min)	Collector 600 V, IP	55			
Туре	Reduction	Approximate weight (kg)	d=300	d=400	d=500	Туре		KA4512	KA0204	KA0304
T2.10	10,3	20	36	48	61	N° rings		11+P	3+P	3+P
T2.14	14,1	20	27	35	45	Nominal amperage	Amp	25	50	90
T2.23	23,1	20	16	22	27	Continuous rating	Amp			
						Weight	kg	4	3,5	5

Torqu	ue motors 40	00V (±5%) - 5	0 Hz (±400	rpm)		Drum								
Туре	Nominal	Approx.	Amp	Н	H1	Туре	dim	ensic	on	Approx.	Capacit	Capacity (metres)		
	torque Nm	weight (kg)					D	d		weight(kg)				
N2	2	14	0,63	703	760									
N3	3	20	0,84	750	819	TF306	600	300	100	15	29 25	30 28		
N5	5	28	1,28	785	865	TF306	600	300	150	16	43 37	45 42		
N7	7	35	2,72	860	1007	TF306	600	300	200	18	58 50	61 56		
						TF408	800	400	100	25	52 44	55 51	42 35	
						TF408	800	400	150	28	78 66	82 76	64 54	
						TF408	800	400	200	33	104 89	110 102	99 84	

These tables only give an indication of general capacity and size. Always ask Cavotec Specimas for a specific quotation.

Cable size	mm²	7x 2,5	12x 2,5	4x 4	4x 6	4x 10	4x 16
Outer diameter	~ mm	21,2	24,8	20	21,5	25,5	30
Amperage rating	~ Amp	24	24	33	43	60	80
Weight	~ kg	0,7	0,9	0,55	0,68	1,03	1,47



Reducer NT3 with torque motor

Nominal torque 290 Nm

Reduce	r T3N	Reeling	g speed	(m/min)	Collector 600 V, IP55			
Туре	Reduction	Approximate	d=300	d=500	Туре	K12	K412	K424
		weight (kg)						
NT3.09	9,3	24	40	67	N° rings	12	4	4
NT3.14	13,6	24	27	46	Nominal amperage Amp	30	120	240
NT3.23	22,8	24	16	27	Continuous rating Amp	16	60	120
NT3.23	29,3	24	12	21	Weight kg	9	7	8

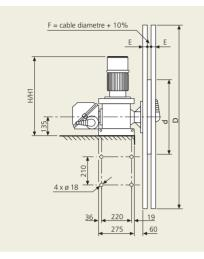
Torqu	ue motors 4	00V (±5%) - 5	50 Hz (±40	0 rpm)		Drum							
Туре	Nominal	Approx.	Amp	Н	H1	Туре	dime	ension	Approx.	Ca	pacity	/ (metres)	
	torque Nm	weight (kg)			(1)		D	d E	weight (kg)			
N2	2	17	0,63	575	625								
N3	3	18	0,84	620	670	M307	700	300 20	15	7	6	99	
N5	5	26	1,28	655	705	M309	900	300 20	17	16	14	20 18	13 10
N6	6	26	1,71	655	705	M510	1000	500 40	20	18	15	22 20	15 12
N7	7	30	2,72	730	780	M512	1200	500 40	24	31	27	36 34	25 21
N8.6	8,6	38	3,32	730	780	M514	1400	500 40	28	46	40	54 51	38 32
N10	10	45	3,63	855	905	M516	1600	500 40	39	64	56	75 71	54 46

These tables only give an indication of general capacity and size. Always ask Cavotec Specimas for a specific quotation.

Cable size	mm²	7x	12x	4x	4x	4x	4x
		2,5	2,5	4	6	10	16
Outer diameter	~ mm	24	27	21	22	28	32
Amperage rating	~ Amp	24	24	33	43	60	80
Weight	~ kg	0,7	0,9	0,55	0,7	1,1	1,5
Drum width F	mm	26	29	23	24	30	35

Cavotec Torque Motor System

CONTINUOUS DUTY



Reducer T4 with torque motor

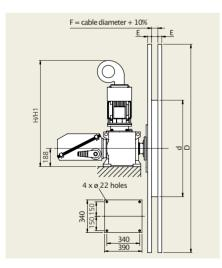
Nominal torque 500 Nm

Reduce	er T4	Ree	l speed	d (m/min)	Collector 600 V, IP55			
Туре	Reduction	Approximate weight (kg)	d=50	00 d=800	Туре	K24	K424	K440
T4.0	15	75	41	66	N° rings	24	4	4
T4.1 (1)	23	91,5	27	43	Nominal amperage Amp	30	240	400
T4.2 (1)	30	91,5	20	33	Continuous rating Amp	20	120	200
T4.3 (1)	38	91.5	16	26	Weight kg	9	9	12

Torqu	ue motors 4	00V (±5%) - 5	60 Hz (±40	0 rpm)		Drum								
Туре	Nominal	Approx.	Amp		H1	Туре	dime	ension	Approx.	Cap	pacity	(metres)		
	torque Nm	Weight (kg)			(1)		D	d E	weight(kg)					
N5	5	26	1,28	703	780	M510	1000	500 40	20	13	10	12		
N6	6	26	1,71	703	780	M512	1200	500 40	24	22	18	22		
N7	7	30	2,72	778	855	M514	1400	500 40	28	34	28	33 27		
N8,6	8,6	38	3,32	778	855	M816	1600	800 40	40	40	34	40 32	29	23
N10	10	45	3,63	904	980	M819	1900	800 40	52	64	54	64 52	47	39
N12	12	65	4,59	985	1062	M822	2200	800 40	63	93	79	92 75	68	57
N15	15	75	4,75	1023	1100	M825	2500	800 60	75	126	108	125 103	93	78

These tables only give an indication of general capacity and size. Always ask Cavotec Specimas for a specific quotation.

Cable size	mm²	18x	24x	4x	4x	4x	3x50
		2,5	2,5	16	25	35	3x10
Outer diameter	~ mm	31	35,6	31,2	37,1	40,3	46,7
Amperage rating	~ Amp	14,4	12,8	83	110	137	170
Weight	~ kg	1,27	1,67	1,47	2,16	2,72	3,4
Drum width F	mm	34	39	34	40	44	51



Reducer T5 with torque motor


Nominal torque 1200 Nm

Reduce	er T5		Reel sp	eed (m/n	nin)	Collector 600 V, IP55			
Туре	Reduction	Approximate weight (kg)	d=500	d=800	d=1200	Туре	K24	K440	K460
T5.0	21	193,0	30	48		N° rings	24	4	4
T5.1	32	207,5	20	32	48	Nominal amperage Amp	30	400	600
T5.2	43	207,5	15	24	36	Continuos rating Amp	20	200	300
T5.3	53	207,5	12	19	28				
						Weight ka	9	12	35

Torq	ue motors 4	00V (±5%) - 5	50 Hz (±40	0 rpm)		Drum										
Туре	Nominal	Approx.	Amp	Н	H1	Туре	dime	nsion		Approx.	Ca	pacit	y (me	etres)		
	torque Nm	weight (kg)			(1)		D			weight(k	g)					
N5	3	26	1,28	781	853	M514	1400	500	40	28	34	28	24			
N7	5	30	2,72	876	948	M816	1600	800	40	40	40	34	29	23		
N8,6	7	38	3,32	876	948	M819	1900	800	40	52	64	54	47	39	34	
N10	10	45	3,63	876	948	M822	2200	800	40	63	93	79	68	67	51	47
N12	12	65	4,59			M1225	2500	1200	60	136	109	93	81	68	61	57
N15	15	75	4,75			M1228	2800	1200	60	148	147	126	110	93	83	78
						M1231	3100	1200	60	160	189	163	142	120	107	101

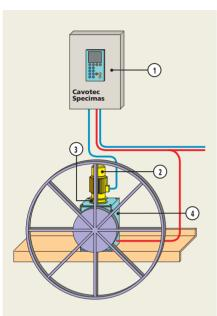
These tables only give an indication of general capacity and size. Always ask Cavotec Specimas for a specific quotation.

Cable size	mm²	18x 2,5	24x 2,5	4x 35	3x50 3x10	3x70 3x16	
Outer diameter	~ mm	30,2	33,6	39	41	49,4	56,4
Amperage rating	~ Amp	14,4	12,8	137	170	210	254
Weight	~ kg	1,27	1,68	2,72	3,4	4,7	6
Drum width F	mm	35	38	44	46	54	60



Cavotec Reel Control (CRC)

CONTINUOUS DUTY



- 1 CRC drive.
- **2** Standard squirrel cage electric motor. One or more motors can be used in parallel.
- **3** Pre-reducer and holding brake.
- 4 Main gear-box.

The Cavotec Specimas cable reel with CRC drive is the result of a technical cooperation between drive manufacturers and Cavotec Specimas.

The CRC system achieves precise speed and torque control of standard maintenance-free squirrel cage motors. A slipping device between motor and gear-box is not needed.

The Cavotec Specimas CRC driven cable reel allows an almost constant pull on the cable. In fact, by following the torque reference signal (see fig.1) computed on the basis of reeling variables – such as cable weight, reeled cable on the drum, acceleration or deceleration of the crane, position on the track – the CRC minimizes the pull on the cable.

Cavotec Specimas has also chosen to use oversized, not force ventilated, motors for reliability and for simplicity in system layout. The result is a longer cable life and an increased reliability of the cable reel system.

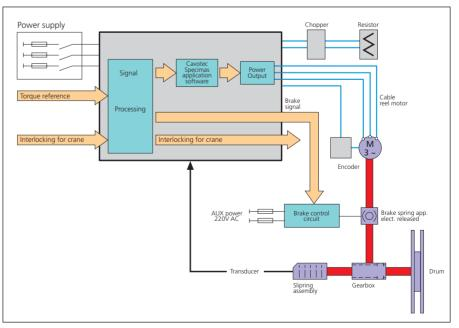
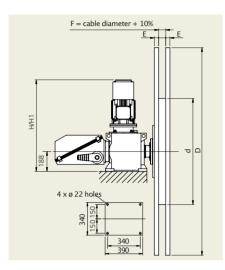


Fig. 1 – Cavotec Reel Control, CRC drive.



Reducer T5 with CRC Nominal torque 1200 Nm

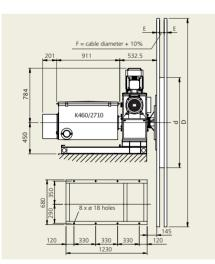
Reducer	T5			Reeling	ı spee	ed (m	ı/min)	Collec	tor 75	50 V,	IP55			
Туре	Reduction	Appro	ximate	d=500	d=8	300	d=1200	Туре				K24	K440	K460
		weigh	t (kg)											
T5.0	21	193,0		104	166	,	249	N° rin	gs			24	4	4
T5.1	32	207,5		68	108	5	162	Nomir	nal am	pera	ge Amp	30	400	600
T5.2	42	207,5		52	83	}	124	Contir	nuous	ratin	g Amp	16	200	300
T5.3	53	207,5		41	65	;	97							
								Weigh	nt		kg	9	12	35
Torque m	otors 400	/ (±5%) 5	50Hz (±1	400rpm)			Drum							
Motor	Nominal	Motor	СТС	СТС	Н	H1	Туре	dime	nsion		Approx.	Capacity	(metres)	
selection	torque	weight	power	output										
	Nm	(kg)		current				D			w. (kg)			
1x3kW	20	20			759	831	M514	1400	500	40	20	34 28	24	
1x4kW	25	31			773	845	M816	1600	800	40	40	40 34	29 23	
2x3kW	2x20	2x20	7,5	18	759	831	M819	1900	800	40	52	64 54	47 39	34
2x4kW	2x25	2x31	11	24	773	845	M822	2200	800	40	63	93 79	68 67	51 47
							M1225	2500	1200	60	136	109 93	81 68	61 57
							M1228	2800	1200	60	148	147 126	110 93	83 78

These tables only give an indication of general capacity and size. Always ask Cavotec Specimas for a specific quotation.

Cable size	mm²	18x	24x	4x	3x50	3x70	
		2,5	2,5	35	3x10	3x16	3x16
Outer diameter	~ mm	30,2	33,6	39	44,9	49,4	56,4
Amperage rating	~ Amp	14,4	18,8	137	170	210	254
Weight	~ kg	1,27	1,68	2,72	3,68	4,70	6,00
Drum width F	mm	35	38	44	50	55	61

M1231 3100 1200 60 160

189163 142 120 107101



Reducer T6 (600) with CRC

Nominal torque 2500 Nm

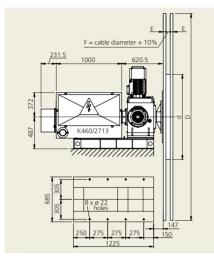
Reducer 1	Г6			Reeling	speed (m	n/min)	Collec	tor 75	0 V, I	IP55						
Type F	Reduction	Appro: weight		d=1500	d=2000	d=2500	Туре				K2	24	K4	40	K4	60
T6.0 3	33	350		200			Nomir	nal volta	age		e	5	1	0	1	5
T6.1 4	46	364,5		143	190		Max. v	/oltage			7,	2	1	2	1	8
T6.2 5	57	364,5		115	153	191	N° ring	gs			Z	1	2	1	4	1
							Nomir	nal amp	erag	e Amp	60)0	60)0	62	00
							Contir	nuous r	ating	Amp	30)0	30	00	30	00
							Weigh	nt		kg	19	90	21	10	27	70
							Shaft	height		А	45	50	45	50	55	55
Torque m	otors /100\/	//. = 0/ \ =	011- / . 1	400												
		(±ɔ%) ɔ	UHZ (±1	400rpm)		Drum										
Motor	Nominal	Motor	CTC		Н	Drum Type	dime	nsion		Approx	Ca	pacit	y (me	etres)		
	Nominal		СТС		н		dime	nsion		Approx	. Ca	pacit	y (me	etres)		
Motor	Nominal	Motor	СТС	СТС	Н		dime D	nsion d		Approx. w. (kg)	. Ca	pacit	y (me	etres)		
Motor	Nominal torque	Motor weight	СТС	CTC output current	H 891				E 100			pacit 180	y (me 247	etres) 178	208	189
Motor selection	Nominal torque Nm	Motor weight (kg)	CTC power	CTC output current 18		Туре	D	d		w. (kg)		180	247			
Motor selection 1x7,5kW	Nominal torque Nm 50	Motor weight (kg) 50	CTC power 7,5	CTC output current 18 24	891	Туре M1546	D 4600	d 1500	100	w. (kg)	263 318	180	247	178 216	208	216
Motor selection 1x7,5kW 1x9kW	Nominal torque Nm 50 60	Motor weight (kg) 50 62	CTC power 7,5 11	CTC output current 18 24 32	891 891	Type M1546 M1550	D 4600 5000	d 1500 1500	100 120	w. (kg) 530 640	263 318	180 219 165	247 299	178 216 163	208 299	216 173
Motor selection 1x7,5kW 1x9kW 2x7,5kW	Nominal torque Nm 50 60 2x50	Motor weight (kg) 50 62 2x50	CTC power 7,5 11 15	CTC output current 18 24 32	891 891 891	Type M1546 M1550 M2046	D 4600 5000 4600	d 1500 1500 2000	100 120 100	w. (kg) 530 640 530	263 318 240	180 219 165 204	247 299 225 278	178 216 163	208 299 191 235	216 173 214
Motor selection 1x7,5kW 1x9kW 2x7,5kW	Nominal torque Nm 50 60 2x50	Motor weight (kg) 50 62 2x50	CTC power 7,5 11 15	CTC output current 18 24 32	891 891 891	Type M1546 M1550 M2046 M2050	D 4600 5000 4600 5000	d 1500 1500 2000 2000	100 120 100 120 120	w. (kg) 530 640 530 650	263 318 240 295	180 219 165 204 258	247 299 225 278 350	178 216 163 201 274	208 299 191 235	216 173 214 270

These tables only give an indication of general capacity and size. Always ask Cavotec Specimas for a specific quotation.

Cable size	mm²	3x35 3x10	3x120 3x25		3x95 3x16		
Outer diameter	~ mm	53,2	72,1	56,7	72,5	61,1	72,9
Amperage rating	~ Amp	130	281	105	240	110	210
Weight	~ kg	3,74	8,47	3,9	7,55	4,39	7,08
Drum width F	mm	58	77	61	77	66	77

Cavotec Reel Control (CRC)

CONTINUOUS DUTY



Reducer T7 with CRC

Nominal torque 5000 Nm

Reducer	T7			Reeling	j spec	ed (m	/min)	Collector MV, IP55								
Туре	Reduction	Appro weigh	ximate t (kg)	d=1500) d=2	2000	d=2500	Туре				K460	/2710	K460/271	3 K460/4	4517
T7.0	30	450		227				Nomir	nal volta	age	kV		6	10	15	5
T7.1 (1)	45	470		151	202			Max. v	voltage		kV	7	,2	12	18	3
T7.2 (1)	60	470		113	151		189	N° rin	gs				4	4	4	
								Nomir	nal amp	erage	e Amp	6	00	600	60	0
								Contir	nuous r	ating	Amp	3	00	300	30	0
								Weigh	nt (baseme	ent inclu	ided) kg	1	90	210	27	0
								Shaft	height		А	4	50	450	55	5
Motor 4	00 V						Drum									
Motor selection	Nominal torque	Motor weight	DTC power	DTC output	Н	H1 ⑴	Туре	dime	nsion		Appro	x. Ca	pacit	y (metre	s)	
	Nm	(kg)		current				D			w. (kg)				
1x5,5kW	37	40	5,5	15	845	925	M1546	4600	1500	100	530	263	180	247 17	3 208 1	189
1x7,5kW	50	50	7,5	18	845	925	M1550	5000	1500	120	640	318	219	299 21	5 253 2	230
1x9kW	60	62	11	24	845		M2046	4600	2000	100	530	240	165	225 16	3 191 '	173
2x5,5kW	2x37	2x40	11	24	845		M2050	5000	2000	120	650	295	204	278 20	1 235 2	214
							M2055	5500	2000	120	820	372	258	350 25	4 297 2	270
							M2060	6000	2000	120	1160	456	317	429 31	2 364 3	332
							M2560	6000	2500	120	1200	//25	296	400 29	240	210
(1) with p	re-reducer						1012200	0000	2500	120	1200	423	250	400 29.	2 340 3	310
These table and size. A	re-reducer es only give a lways ask Ca					Cab	le size	0000	2500 mm ²	3	x35 3	x120		3 <u>x</u> 95 3	2 340 3 x25 3x x10 3x	70
These table	es only give a									3	x35 3x x10 3	x120	3x25	3x95 3 3x16 3	x25 3x x10 3x	70
hese table nd size. A	es only give a					Oute	le size	er	mm²	3	x35 3x x10 3 51,3 7	x120 5x25	3x25 3x10	3x95 3 3x16 3 72,6 6	x25 3x x10 3x 53,1 68	(70 (16

Weight

Drum width F

~ kg

mm

55 75

58

mm

76

78 72 78

67

3,54 8,21 3,38 7,14 4,34 5,56

58 76

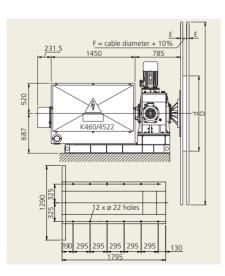
67 72

Reducer T8 with CRC

Nominal torque 7500/12000 Nm

Reducer	T8		Reeling	g speed	(m/m	in)		Colle	ctor M	V, IP	55					
Туре	Reduction	Approx. w. (kg)	d=1500) d=200	0 d=	2500	d=3000	Туре				K460/	/2713	K460/45	i17 K4	60/452
T8.0	34	950	200					Nomi	nal volta	age	kV	1	0	15		20
T8.1 (1)	51	1000	133	178	22	3		Max.	voltage	-	kV	1	2	18		24
T8.2 (1)	68	1000	100	133	16	7	200	N° rin	gs			Z	1	4		4
								Nomi	nal amp	erag	je Amp	60	00	600		600
								Conti	nuous r	ating	g Amp	30	00	300		300
								Weigh	nt		Kg	21	10	270		350
								Shaft	height		А	52	22	600		670
Motor 4	00 V						Drum									
Motor selectior	Nominal torque	Motor weight	DTC power	DTC output	Η	H1 ⑴	Туре	dime	nsion		Approx	k. Ca	pacit	y (metr	es)	
	Nm	(kg)		current				D			w. (kg)					
1x7,5kW	50	50	7,5	18	920	1005	M1550	5000	1500	120	640	299	216	253 2	09 23	33 211
1x9kW	60	62	11	24	920	1005	M2046	4600	2000	100	530	225	163	191 1	57 17	75 159
2x7,5kW	2x50	2x50	15	32	920		M2050	5000	2000	120	650	278	201	235 1	94 21	16 196
2x9kW	2x60	2x62	18,5	41	920		M2055	5500	2000	120	820	350	254	297 24	46 27	73 248
3x7,5kW	3x50	3x50	22	47	920		M2060	6000	2000	120	1160	429	312	364 3	02 33	36 305
							M2560	6000	2500	120	1200	400	292	340 2	32_3	13 285
							M2573	7300	2500	150	2500	640	468	545 5		
(1) with p	prereducer						M3073	7300	3000	150	2500	604	443	515 4	29 47	75 432
	es only give a Jways ask Ca		5		,	Cab	le size		mm²			1	1	3x70 3x16		3x50 3x10
1001011011.						Oute	er diamete	er	~ mm		54,3 7	2,6	63,1	74,8	68	74,2
						<u> </u>	perage rat	ing	~ Amp		105 2	240	110	210	137	172
						Weig	aht		~ kg		3,38 7	,14	4,34	5,56	5,44	6,22
						VVCI	gint		~ ky		5,50 7	,14	4,54	5,50	5,44	0,22

Drum width F





SWL: UNDER SPR SWL: UNDER CARG



Cavotec Spreader Reels


SPREADER REELS

Container crane spreaders have a requirement for both electrical power and control signals. These are typically supplied via a suspended multi-core electrical cable. This cable has historically been handled by a basket mounted on the spreader headblock. However the basket is not suitable for the higher lifting speeds of modern day cranes; this lead to the development of the motorised spreader reel.

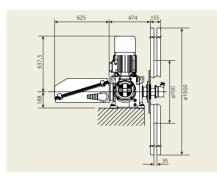
Cavotec Specimas spreader reels have been specifically developed for high speed, continuous duty container crane spreader cable applications. They are typically mounted on the trolley, and there are three versions available to accommodate a wide range of space envelopes and application parameters.

For all the spreader reel versions described above, cable tension control is achieved through the use of a CRC drive system. Control systems of varying sophistication are available to accommodate most applications. Spreader reels are typically supplied with a plug and socket to facilitate quick cable replacement. Heavy-duty collectors provide long-term reliability with minimal maintenance requirements.

On the following page we show some examples of possible spreader reel configurations. Please note that these are only examples for illustrational purposes. For exact information please contact Cavotec Specimas or your local Cavotec company.



A Cavotec Specimas Spreader Reel in action.



Monospiral Spreader Reel

The Monospiral Spreader Reel is the simplest and most economical version, consisting of a monospiral drum mounted directly onto a reducer as shown in the adjacent figure. Drums can be made from hot-dip galvanised mild steel or stainless steel.

Reel version:	Monospiral
Type code:	T5.0.CRC (2x3kW).6 VM719-35G KV406/32/FCi/R
Cable type:	Gore 42x2.5 mm ²
Cable dimensions:	32.6 mm, 1.7 kg/m
Reeling length:	57 m
Suspended length:	62 m
Spreader speed	150 m/min
Spreader acceleration:	0.63 m/s ²
Drive type:	CRC - Cavotec Reel Control
Control mode:	2 torque levels

LS Spiralised Spreader Reel

The LS Spiralised Spreader Reel is used when it is not possible to use a monospiral configuration due to height restrictions. A spiral guide reliably lays the cable horizontally on the drum, in a single layer, so there is no need for a sophisticated and potentially troublesome indexing device. LS drums are always made from stainless steel.

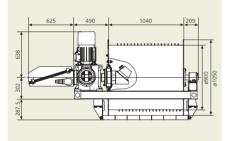
Reel version:	LS Spiralised
Type code:	T5.0. CRC (2x5.5kW).4 LS910-1040X KV44/FCi/R
Cable type:	44x2.5 mm ²
Cable dimensions:	37 mm, 2.28 kg/m
Reeling length:	50 m
Suspended length:	55 m
Spreader speed:	180 m/min
Spreader acceleration:	0.75 m/s ²
Drive type:	CRC - Cavotec Reel Control
Control mode:	Linear torque control

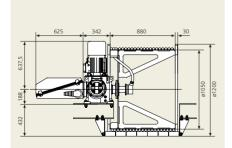
LSC Spiralised Spreader Reel

For applications with lighter cables, the LSC Spiralised Spreader Reel offers a less expensive and more compact alternative to the LS version.

Reel version:	LSC Spiralised
Type code:	T5.2. CRC (2x3kW).4 LSC1012-880X
	KV406/20/FCi/R
Cable type:	24x2.5 mm ²
Cable dimensions:	29.2 mm, 1.34 kg/m
Reeling length:	57 m
Suspended length:	62 m
Spreader speed:	120 m/min
Spreader acceleration:	1 m/s ²
Drive type:	CRC - Cavotec Reel Control
Control mode:	Linear torque control

The tables on this page only give an indication of general capacity and size. Always ask Cavotec Specimas for a specific quotation.





Main Reel Components

Collectors 600V / 1 kV

Cavotec Specimas collectors are made as separate sub-components and are interchangeable since the mounting flanges for all torque units and gearboxes are standardised. All collector housings are made in stainless steel and can be opened upwards or sideways due to their diagonal opening.

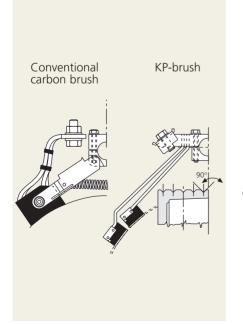
Standard protection class IP55 but higher grades can also be supplied on request.

All Cavotec Specimas collectors can be fitted with anti-condensation heating elements and with rotary cam limit-switches. Rings are available for nominal amperages of 30, 60, 120, 240, 400, 600, 1200 and 2400 Amps.

Special non-standard ring configurations or combinations with hydraulic swivels or fibre optic rotary joints can be supplied on request.

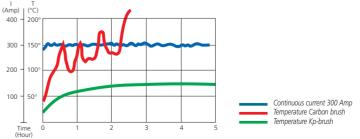
Туре	Nominal	Continuous	Nominal	Max. cable	Dimens	sions (mm)	
Amperage	Amperage	Amperage	Voltage	size (mm)	Α	В	С
K 12	30	10	600	2,5	242	370	242
K 24	30	10	600	2,5	271	456	359
K 37	30	10	600	2,5	275	456	461
K 412	120	60	600	25	242	370	242
K 424	240	120	600	35	242	370	242
K 440	400	200	1000	70	272	456	272
K 460	600	300	1000	240	382	642	377
K 4121	1200	600	1000	2 X 240	487	788	480

KP Brush



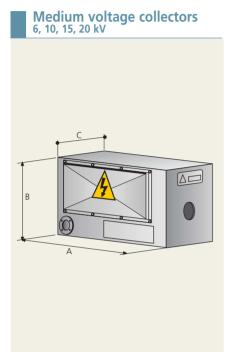
Stand still slipring applications often require a high degree of derating of the current capacity of conventional carbon brushgear. Increasing the physical size of the brushes is not always a solution, since the actual contact area does not increase proportionally.

Cavotec Specimas has overcome this problem by developing a multicontact brushgear which has effectively



drastically increased the capacity. This is achieved by a division of the brush into independent sections, thus ensuring a larger effective contact area.

The diagram shows a comparison between a conventional brushgear (BG) and a multi-contact brushgear (KP) of the same physical size carrying 300 Amp continuous.



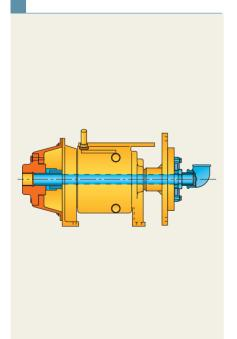
Cavotec Specimas medium voltage collectors are also made as separate sub-components and are all interchangeable since the mounting flange for all torque units and gearboxes are standardised. All collector housings are made out of stainless steel AISI 316.

Standard protection class is IP55 but higher grades can also be supplied on request. All Cavotec Specimas collectors can be fitted with anticondensation heating elements and with rotary cam limit-switches. The collectors can easily be combined with a series of standard fibre optic rotary joints, either accumulator type or prism type for unlimited revolutions. Nominal voltages are 6kV, 10kV, 15kV and 20kV.

Non-standard ring configurations and special interlocking devices can be supplied on request.

Туре	Nominal	Continuous	Nominal	Max.	Dimens	ions (mm)	
	Amperage	Amperage	Voltage	voltage	Α	В	C
K460/2710 - 6kV	600	300	6000	7200	850	573	730
K460/2713 - 10kV	600	300	10000	12000	1000	697	746
K460/4517 - 15kV	600	300	15000	18000	1100	925	1096
K460/4522 - 20kV	600	300	20000	24000	1450	1110	1200

Swivels

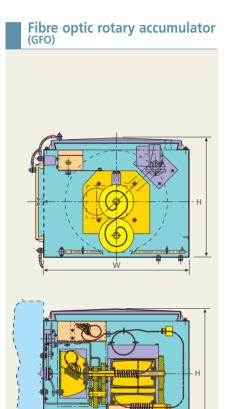


Cavotec Specimas can supply swivels for any fluid for most of the standard torque units and gearboxes. These are made as independent sub-components which can easily be mounted inside the shaft and on the standardised rear mounting flange of the torque units. All parts are either stainless steel or other non- corrosive material. Standard sizes are 1" and 2".

Working pressure for standard units is 10 bars; swivels for higher pressure and for hose sizes up to 6" are available on request.

Torque unit/ Gear boxes	Max Pressure (bar)	End fittings (Female)
10.0/T3	10	1 " Pipe thread
20.0/T4	10	2 " Pipe Thread
	10.0/T3	Gear boxesPressure (bar)10.0/T310

Main Reel Components



In recent years optical signals are more and more frequently used in ports and terminals. Composite cables including both medium voltage cores and fibre optic bundles are common.

To address these needs, Cavotec Specimas has developed a fibre optic rotary accumulator. The design is heavy-duty and made for rugged environments. The system can also be used as a stand alone rotary accumulator when the reel is equipped with fibre optic cable only.

The housing is made of stainless steel AISI 316 and includes anti-condensation heating element and rotary limit switches.

No. turns	No. fibres	L	W	Н
40	Up to 12	650	650	530
40	Above 12	750	680	653
ГО	Up to 12	650	650	530
50	Above 12	750	680	653
70	Up to 12	750	650	530
70	Above 12	850	680	653
110	Up to 12	900	650	530
110	Above 12	1000	680	653

The signal transmission is uninterrupted, so the only losses are due to the fibres and connectors themselves. With a fibre length of about 15 m in the rotary connector, fibre dimming can be disregarded.

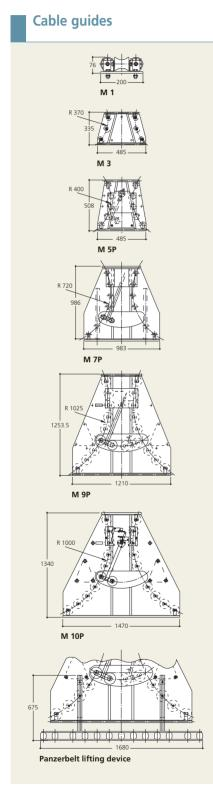
For the rotary accumulator, including bilateral connections, a dimming of less than 3 dB is to be taken into account. The connection is made on both sides via plug connectors in the fixed and rotating terminal boxes.

Terminal strip and coupling bushings are included.

C	0.4	
¥-		

Technical Data

Operational temperature:	-25°C to 60°C
Humidity:	max 90% relative humidity,
	no surface condensation
Max cable reel drum revolutions:	40/50/70/110
Fibre type:	any commercially available
	fibre can be fitted
Normally requested fibres are:	single mode 9/125 µm
	multi mode 50/125 µm
	multi mode 62,5/125 µm
Standard number of fibres are:	2/4/6/8/10/12/14/18/24
Connectors most commonly used are:	ST-PC with ceramic ferrule
	or FC-PC with ceramic ferrule.
	Other type delivered on request



Cable guides are used in horizontal and vertical applications.

In horizontal applications, they are essential in both reeling and unreeling, to ensure that regular laying of the cable is achieved. The cable guide is normally fitted with devices to sense crane location in respect to center feed point (left/right), slack cable and overtension. In vertical applications it normally depends on the type of drum and its mounting wether a guide is used or not. If the drum is not of a monospiral type (i.e. semi wide or wide), it is recommended to use a guide below the drum to guide the cable centrally onto the drum and to absorb shocks and sway from the cable.

Туре	Horizontal application	Vertical application	LV cable ø max mm	MV cable ø max mm	Weight kg
M 1		•	80	80	4
M 3	•		30	25	8
M 5P	•		42	35	20
M 7P	•		76	63	71
M 9P	•		97	89	91
M 10P	•		97	89	105
Panzerbelt lifting device	•		(Optional for M7P, N	/19P, M10P)	15



Kawasaki Container Terminal Japan.

The Cavotec Specimas Service

Producing high quality products is one matter. Servicing them in such a way that they always perform to the highest standard during their whole life time is quite another. We provide 24/7 hrs assistance for mounting, commissioning, upgrades, repairs and training. Here at Cavotec Specimas we take great pride in the high level performance of our manufactured products. This is why we have a top grade specialised service team to support our customers wherever and whenever this is required. The Cavotec Specimas Service Team operates all over the world through our own sales companies and distributors located in 30 countries. When you need us, we will be there to help you!



Replacement of a damaged slipring unit on an offshore application in Qatar, at +48 deg. C



A cable reel being commissioned in Korea for a compost plant application.



One of our drums during erection in a harbour application in Singapore.

The commissioning of a giant hose reel for Madrid metropolitan tunnel drilling.



Our service team at minus 30 deg. C in Northern Canada commissioning a CRC reel for a log handling application.

Head Office

 $\left[\right]$

We are present in

Argentina

Australia

Belgium Brasil

Canada

Chile

China

Egypt

Finland

France

India

Germany

Indonesia

Ireland Italy

Japan

Korea

Hong Kong

Denmark

Cavotec MSL Holdings Ltd. *Cavotec MSL is listed on the*

Corporate Office

Cavotec (Swiss) SA Via Serafino Balestra 27 CH-6900 Lugano, Switzerland

Luxemburg Malaysia Mexico The Netherlands New Zealand Norway Russia Saudi Arabia Singapore South Africa Sweden Switzerland Taiwan Turkey Qatar U.A.E. U.K. U.S.A.				
--	--	--	--	--

For more information please visit our website **www.cavotec.com** or contact us directly at **info@cavotec.com**