


Ultra-compact EMC/RFI Filter for Motor Drives Applications



- New: solid safety connector blocks available for the whole range
- Exceptional attenuation performance from 150 kHz to 30 MHz
- Excellent saturation resistance up to 50 m cable length
- Most compact and slim filter design in its class





Technical specifications

Maximum continuous operating voltage	3x 480/277 VAC (FN 3258) 3x 520/300 VAC (FN 3258 H)
Operating frequency	DC to 60 Hz
Rated currents	7 to 180 A @ 50℃
High potential test voltage	P -> E 2650 / 2750 VDC for 2 P -> P 2100 / 2250 VDC for 2
Protection category	IP 20
Overload capability	1.5x rated current for 1 minut 4x rated current at switch on
Temperature range (operation and storage)	-25°C to +100°C (25/100/21)
Flammability corresponding to	UL 94 V-2 or better

Design corresponding to MTBF @ 50°C/400 V (Mil-HB-217F)

for 2 sec (FN 3258 / FN 3258H) for 2 sec (FN 3258 / FN 3258H) minute, once per hour tch on, 0/21)

UL 1283, CSA 22.2 No. 8 1986, IEC/EN 60939 300.000 hours

Approvals & Compliances

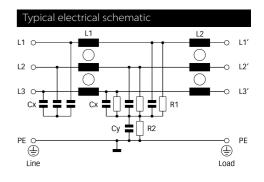


Features and benefits

- The extremely compact and slim filter design allows a trouble-free installation even where the available mounting space is minimal
- With new additional filter types providing safety terminal blocks, the most preferred connection style can be chosen fast and easy. This helps to stay in line with the electrical connection concept of a given application
- FN 3258 filters ensure compliance with Class A limits according to EN 55011 up to 50 m cable length and beyond. Further they can contribute significantly to meet conducted emission limits according to Class В
- Filter operation on the mains input side of consumers increases their reliability and conducted immunity significant
- Chokes with exceptional saturation resistance and excellent thermal behavior are a vital part of FN 3258 design. Thus, all filters retain the expected filter performance even in very noisy applications and under full load conditions

Typical applications

- Three-phase variable speed motor drives, servo drives, inverters and converters
- Applications comprising energy conversion devices like machines or process automation equipment
- HVAC equipment, elevators, power supplies, UPS and further three-phase applications



Filter selection table

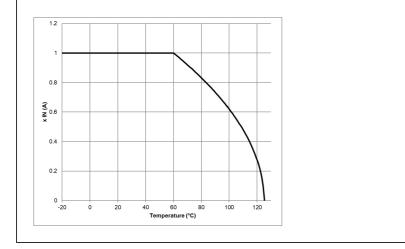
Filter	Buy	Rated current	Typical drive	Leakage current**	Power loss	Input/Output	Weight
		@ 50°C (40°C)	Power Rating*	@ 480/520 VAC/50 Hz	@ 25°C/50 Hz	Connections	
		[A]	[kW]	[mA]	[W]		[kg]
FN3258-7-44	¥	7 (7.7)	4	4.3	3.8	-44	0.5
FN3258-16-44	¥	16 (17.5)	7.5	4.3	6.1	-44	0.8
FN3258-30-33	¥	30 (32.9)	15	4.3	11.8	-33	1.2
FN3258-42-33	¥	42 (46.0)	22	4.3	15.7	-33	1.4
FN3258-55-34	¥	55 (60.2)	30	4.3	25.9	-34	2.0
FN3258-75-34	¥	75 (82.2)	37	4.3	32.2	-34	2.7
FN3258-100-35	¥	100 (109.5)	55	4.3	34.5	-35	4.3
FN3258-130-35	¥	130 (142.4)	75	4.3	43.1	-35	4.5
FN3258-180-40	¥	180 (197.1)	90	4.3	58.3	-40	6.0
FN3258H-7-44	¥	7 (7.7)	4	4.7	3.8	-44	0.5
FN3258H-16-44	¥	16 (17.5)	7.5	4.7	6.1	-44	0.8
FN3258H-30-33	¥	30 (32.9)	18.5	4.7	11.8	-33	1.2
FN3258H-42-33	¥	42 (46.0)	22	4.7	15.7	-33	1.4
FN3258H-55-34	¥	55 (60.2)	37	4.7	25.9	-34	2.0
FN3258H-75-34	¥	75 (82.2)	45	4.7	32.2	-34	2.7
FN3258H-100-35	¥	100 (109.5)	55	4.7	34.5	-35	4.3
FN3258H-130-35	¥	130 (142.4)	75	4.7	43.1	-35	4.5
FN3258H-180-40	냋	180 (197.1)	110	4.7	58.3	-40	6.0

* Calculated at rated current, 440 VAC (FN3258)/480 VAC (FN3258H) and cos phi=0.8. The exact value depends upon the efficiency of the drive, the motor and the entire application.

** Standardized calculated leakage current acc. IEC60939 under normal operating conditions (FN3258 at 480 VAC and FN3258H at 520 VAC).

Thermal Derating

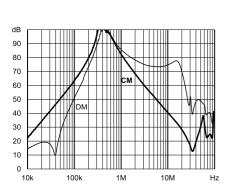
If higher ambient temperatures than the specified apply, the nominal current needs to be reduced according to the graph below.



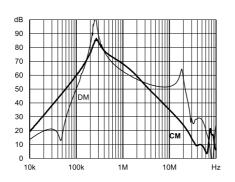
Typical filter attenuation

Per CISPR 17; DM=50/50 sym; CM=50/50 asym

7 A type

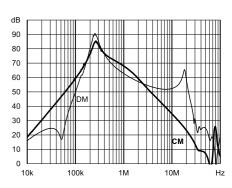


16 A type

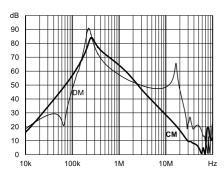




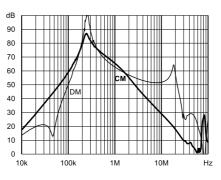
75 A type

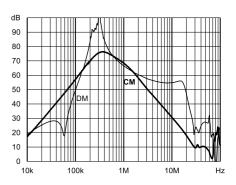




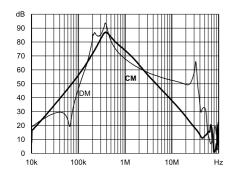




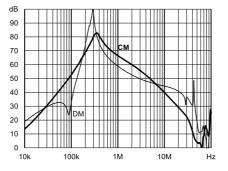




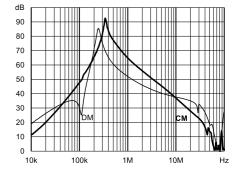


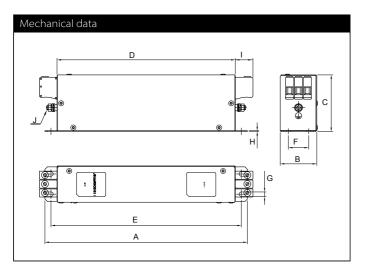






180 A type





Note: in favour of a better readability, connectors and earth studs are not shown in the horizontal projection.

Dimensions

	7 A	16 A	30 A	42 A	55 A	75 A	100 A	130 A	180 A
Α	190	250	270	310	250	270	270	270	380
В	40	45	50	50	85	80	90	90	120
с	70	70	85	85	90	135	150	150	170
D	160	220	240	280	220	240	240	240	350
E	180	235	255	295	235	255	255	255	365
F	20	25	30	30	60	60	65	65	102
G	4.5	5.4	5.4	5.4	5.4	6.5	6.5	6.5	6.5
н	1	1	1	1	1	1.5	1.5	1.5	1.5
I	22	22	25	25	39	39	45	45	51
ſ	M5	M5	M5	M6	M6	M6	M10	M10	M10
к	20	22.5	25	25	42.5	40	45	45	60
L2	29.5	29.5	39.5	37.5	26.5	70.5	64	64	47

All dimensions in mm; 1 inch = 25.4 mm Tolerances according: ISO 2768-m/EN 22768-m

Filter input/output connector cross sections

	-33	-34	-35	-40	-44
Solid wire	16 mm ²	35 mm ²	50 mm ²	95 mm ²	10 mm ²
Flex wire	10 mm ²	25 mm ²	50 mm ²	95 mm ²	6 mm ²
AWG type wire	AWG 6	AWG 2	AWG 1/0	AWG 4/0	AWG 8
Recommended torque	1.5-1.8 Nm	4.0-4.5 Nm	7-8 Nm	17-20 Nm	1.0-1.2 Nm

 $\label{eq:please visit} \underbrace{www.schaffner.com}{to find more details on filter connectors.}$