

Ref. MR IV 80 UO3A - 19x200 - 81,2 Technical Report 1.0

2013.02 n. 1047819

06/12/2018

DE-18-001840/00 pos. 1 Worm Gearmotor - catalogue A

- Motor catalogue TX (Frequency 50 Hz)

Application given data N.A.

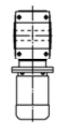
Designation: MR IV 80 UO3A - 19x200 - 81,2Mounting position B3, $n_1 = 1400$ [min⁻¹], without motor (19 x 40 - 200)

Standard product : Yes

Accessories and special designs

Reducer/Gearmotor specifications Transmission ratio i Output speed n_2 Input speed n_1 Input power P_1 Output torque M_2 Service factor fs Efficiency Mass of gear reducer (without motor) Previsional lubricant quantity	[min ⁻¹] [min ⁻¹] [kW] [N m] [kg] [1]	2,54 x 32 17,2 1400 N.A. N.A. N.A. 0,74 27 1,5 320
ISO viscosity grade Nominal Data Nominal input power P_{N1} Nominal output power P_{N2} Nominal output torque M_{N2} Maximum output torque M_{2max} Verifications Safety factor on M_{2peak} Thermal power verfication External loads verificaton	[cSt] [kW] [N m] [N m]	1,28 0,95 526 917 N.A. N.A. N.A.

Top view with M.P. B3



N.A: Not Applied

The results of calculations in this document have no validity in terms of warranty. Computing: a) are theoretical, b) are based on the assumptions for optimal working conditions specified on Rossi catalogues, c) they rely on the truthfulness of given input data for which the customer is the only responsible, d) any omitted data or not taken into account by the customer voids the entire report. All contents, and information in this document are sole property of Rossi S.p.A. It cannot be disclosed for purposes other than the scope for which it has been generated under the agreement between the Customer and an authorized Rossi representative. It cannot be reproduced (in whole or in part) without explicit written permission by Rossi S.p.A. legal representative, and in this case the intellectual property of the document remains solely of Rossi S.p.A.

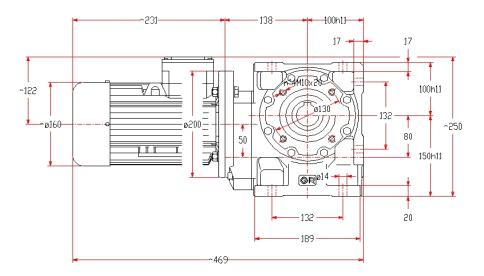


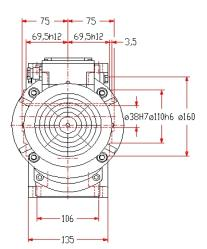
Ref. MR IV 80 UO3A - 19x200 - 81,2 Technical Report 1.0

DE-18-001840/00 pos. 1

Worm Gearmotor - catalogue A

Main Dimensions [mm] (only for standard gearbox, in case of non-standard design see the drawing on the next page)





a) The effective dimensions of electric motor may not match with the ones stated, in case of accessories etc.: consult us in case of trouble regarding the overall dimensions;

b) The position of motor terminal box shown in the dimensional drawing is the standard one and may not match with the really required position;

c) In case of brake motor the dimensional drawing always shows the release lever which is supplied only on request;

d) When offering a gearmotor without motor, motor dimensions stated in the drawing must be updated by the Customer according to the really applied motor;

Informations and warnings:

Worm gear pair Z2/Z1 = 32/1; Axial module = 3,9; Helix angle = $6^{\circ}38'$; Static efficiency = 0,47; Uncertain static reversibility; Dynamic reversibility, after running-in, with efficiency > 0,6.

Fastening nuts: M12 UNI 5588. With screw UNI 5737, see pag. 81 Cat. A04 rev.11-06/2

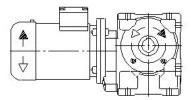
The results of calculations in this document have no validity in terms of warranty. Computing: a) are theoretical, b) are based on the assumptions for optimal working conditions specified on Rossi catalogues, c) they rely on the truthfulness of given input data for which the customer is the only responsible, d) any omitted data or not taken into account by the customer voids the entire report. All contents, and information in this document are sole property of Rossi S.p.A. It cannot be disclosed for purposes other than the scope for which it has been generated under the agreement between the Customer and an authorized Rossi representative. It cannot be reproduced (in whole or in part) without explicit written permission by Rossi S.p.A. legal representative, and in this case the intellectual property of the document remains solely of Rossi S.p.A.

Rossi S.p.A. Via Emilia Ovest 915/A - Modena - Italy Tel. 059 330288 - Fax 059 827774 info@rossi-group.com - www.rossi-group.com



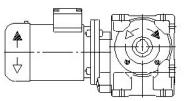
DE-18-001840/00 pos. 1 Worm Gearmotor - catalogue A

Design: UO3A



= filler plug (in view/not in view)

Mounting position: B3



Plugs position Standard hollow low speed shaft Senza tappo di livello Fornito completo di olio Without oil level plug Supplied filled with oil bxhxl D b t tł ø38 H7 10 x 8 x 90 10 5 41.3 V = filler plug (in view/not in view) Ievel plug (in view/not in view)

The results of calculations in this document have no validity in terms of warranty. Computing: a) are theoretical, b) are based on the assumptions for optimal working conditions specified on Rossi catalogues, c) they rely on the truthfulness of given input data for which the customer is the only responsible, d) any omitted data or not taken into account by the customer voids the entire report. All contents, and information in this document are sole property of Rossi S.p.A. It cannot be disclosed for purposes other than the scope for which it has been generated under the agreement between the Customer and an authorized Rossi representative. It cannot be reproduced (in whole or in part) without explicit written permission by Rossi S.p.A. legal representative, and in this case the intellectual property of the document remains solely of Rossi S.p.A.